



Article An Empirical Assessment of Endpoint Detection and Response Systems against Advanced Persistent Threats Attack Vectors

George Karantzas¹ and Constantinos Patsakis^{1,2,*}

- ¹ Department of Informatics, University of Piraeus, 80 Karaoli & Dimitriou Str., 18534 Piraeus, Greece; gck.kara@gmail.com
- ² Information Management Systems Institute, Athena Research Center, Artemidos 6, 15125 Marousi, Greece
 - Correspondence: kpatsak@unipi.gr; Tel.: +30-2104142261

Abstract: Advanced persistent threats pose a significant challenge for blue teams as they apply various attacks over prolonged periods, impeding event correlation and their detection. In this work, we leverage various diverse attack scenarios to assess the efficacy of EDRs against detecting and preventing APTs. Our results indicate that there is still a lot of room for improvement as state-of-theart EDRs fail to prevent and log the bulk of the attacks that are reported in this work. Additionally, we discuss methods to tamper with the telemetry providers of EDRs, allowing an adversary to perform a more stealth attack.

Keywords: advanced persistent threats; EDR; malware; evasion



Citation: Karantzas, G.; Patsakis, C. An Empirical Assessment of Endpoint Detection and Response Systems against Advanced Persistent Threats Widely Used Attack Vectors. *J. Cybersecur. Priv.* 2021, *1*, 387–421. https://doi.org/10.3390/jcp1030021

Academic Editor: Nour Moustafa

Received: 17 May 2021 Accepted: 6 July 2021 Published: 9 July 2021

Publisher's Note: MDPI stays neutral with regard to jurisdictional claims in published maps and institutional affiliations.



Copyright: © 2021 by the authors. Licensee MDPI, Basel, Switzerland. This article is an open access article distributed under the terms and conditions of the Creative Commons Attribution (CC BY) license (https:// creativecommons.org/licenses/by/ 4.0/).

1. Introduction

Cyber attacks are constantly evolving in both sophistication and scale, reaching such an extent that the World Economic Forum considers it the second most threatening risk for global commerce over the next decade [1]. The underground economy that has been created has become so huge to the point of being comparable to the size of national economies. Contrary to most cyberattacks which have a 'hit-and-run' modus operandi, we have advanced persistent threats , most widely known through the abbreviation APT. In most cyber attacks, the threat actor would try to exploit a single exploit or mechanism to compromise as many hosts as possible and try to immediately monetize the abuse of the stored information and resources as soon as possible. However, in APT attacks, the threat actor opts to keep a low profile, exploiting more complex intrusion methods through various attack vectors and prolong the control of the compromised hosts. Indeed, this control may span several years, as numerous such incidents have shown.

Due to their nature and impact, these attacks have received a lot of research focus as the heterogeneity of the attack vectors introduces many issues for traditional security mechanisms. For instance, due to their stealth character, APTs bypass antiviruses; therefore, more advanced methods are needed to detect them in a timely manner. Endpoint Detection and Response (EDR) systems provide a more holistic approach to the security of an organization as beyond signatures, EDRs correlate information and events across multiple hosts of an organization. Therefore, individual events from endpoints that could fall below the radar are collected, processed, and correlated, providing blue teams with a deep insight into the threats that an organization's perimeter is exposed to.

Despite the research efforts and the advanced security mechanisms deployed through EDRs, recent events illustrate that we are far from being considered safe from such attacks. Since APT attacks are not that common and not all details can be publicly shared, we argue that a sanity check to assess the preparedness of such security mechanisms against such attacks is deemed necessary. Therefore, we decided to conduct an APT group simulation to test the enterprise defenses' capabilities and especially EDRs. To this end, we opted to simulate an APT attack in a controlled environment using a set of scripted attacks which

match the typical modus operandi of these attacks. Thus, we try to infiltrate an organization using spear-phishing and malware delivery techniques and then examine the IOCs and responses produced by the EDRs. We have created four such use case scenarios which are rather indicative and diverse enough to illustrate the weak points of several perimeter security mechanisms, and more precisely EDRs.

Based on the above, the contribution of our work is dual. First, we illustrate that, despite the advances in static and dynamic analysis, as well as multiple log collection mechanisms that are applied by state-of-the-art EDRs, there are multiple ways that a threat actor may launch a successful attack without raising suspicions. As it will be discussed, while some of the EDRs may log fragments of the attacks, this does not imply that these logs will trigger an alert. Moreover, even if an alert is triggered, one has to consider it from the security operations center (SOC) perspective. Practically, an SOC receives multiple alerts and each one with different severity. These alerts are prioritized and investigated according to this severity. Therefore, low severity alerts may slip below the radar and not be investigated, especially once the amount of alerts in an SOC is high [2]. Furthermore, we discuss how telemetry providers of EDRs can be tampered with, allowing an adversary to hide her attack and trails. To the best of our knowledge, there is no empirical assessment of the efficacy of real-world EDRs in scientific literature, nor conducted in a systematic way to highlight their underlying issues in a unified way. Beyond scientific literature, we consider that the closest work is MITRE Engenuity (https://mitre-engenuity.org/ last accessed: 8 July 2021); however, our work provides the technical details for each step, from the attacker's perspective. Moreover, we differ from the typical APT capabilities that are reported for each known group using and modifying off the shelf tools. Therefore, this work is the first one conducting such an assessment. By no means should this work serve as a guidance on security investment on any specific EDR solution. As it will be discussed later on, the outcomes of this work try to point out specific representative attack vectors and cannot grasp the overall picture of all possible attacks that EDRs can mitigate. Indeed, customization of EDRs rules may significantly change their efficacy; nevertheless, the latter depends on the experience of the blue teams handling these systems.

The rest of this work is organized as follows. In the following section, we provide an overview of the related work regarding EDRs and APT attacks. Then, we present our experimental setup and detail the technical aspects of our four attack vectors. In Section 4, we evaluate eleven state-of-the-art EDRs and assess their efficacy in detecting and reporting our four attacks. Next, in Section 5, we present tampering attacks on telemetry providers of EDRs and their impact. Finally, the article concludes by providing a summary of our contributions and discussing ideas for future work.

2. Related Work

2.1. Endpoint Detection and Response Systems

The term endpoint detection and response (EDR), also known as endpoint threat detection and response (ETDR), was coined by A. Chuvakin [3] back in 2013. As the name implies, this is an endpoint security mechanism that does not cover the networking. EDRs collect data from endpoints and send them for storage and processing in a centralized database. There, the collected events, binaries, etc., will be correlated in real-time to detect and analyze suspicious activities on the monitored hosts. Thus, EDRs boost the capabilities of SOCs as they discover and alert both the user and the emergency response teams of emerging cyber threats.

EDRs are heavily rule-based; nevertheless, machine learning or AI methods have gradually found their way into these systems to facilitate finding new patterns and correlations. An EDR extends antivirus capabilities as an EDR will trigger an alert once it detects anomalous behavior. Therefore, an EDR may detect unknown threats and prevent them before they become harmful due to the behavior and not just merely the signatures. While behavioral patterns may sound ideal for detecting malicious acts, this also implies many false positives, that is, benign user actions considered malicious, as EDRs prioritize precision over recall. Therefore, SOCs have to deal with sheer amounts of noise as many of the received alerts are false [4]. This is the reason why Hassan et al. recently introduced Tactical Provenance Graphs (TPG) [5]. They reason about the causal dependencies between the threat alerts of an EDR and improve the visualization of multistage attacks. Moreover, their system, RapSheet, has a different scoring system that significantly reduces the false positive rate. Finally, an EDR can perform remediation or removal tasks for specific threats.

Despite the significant boost in security that EDRs bring, the overall security of the organization highly depends on the human factor. In the case of the blue teams, the results against an attack are expected to greatly vary between fully trained teams in Incident Response and teams that solely respond to specific detected threats and are dependent on the output of a single security tool. However, both teams are expected to be triggered by, and later investigated for, the telemetry from EDRs. Since the experience and the capacity of the blue team depends on multiple factors which are beyond the scope of our work, in this study, we focus on the telemetry of the EDRs, the significance that they label events, and whether they blocked some actions.

Nevertheless, we highlight that not all EDRs allow the same amount of customization nor implementation of the same policies. Moreover, blue teams cannot have the experience in all EDRs to configure them appropriately as each team will specialize in a limited set of solutions due to familiarity with a platform, marketing, or even customer policies. Moreover, not all blue teams face the same threats, which may significantly bias the prioritization of rules that blue teams would include in an installation, let alone the client needs. The above constitute diverse factors that cannot be studied in the context of this work. On the contrary, we should expect that a baseline security when opting in for all possible security measures should be more or less the same across most EDRs. Moreover, one would expect that, even if the EDR failed to block an attack, it should have at least logged the actions so that one can later process it. However, our experiments show that often this is not the case.

2.2. Advanced Persistent Threats

The term advanced persistent threat (APT) is used to describe an attack in which the threat actor establishes stealth, long-term persistence on a victim's computing infrastructure. The usual goal is to exfiltrate data or to disrupt services when deemed necessary by the threat actor. These attacks differ from the typical 'hit and run' modus operandi as they may span from months up to years. The attacks are launched by high-skilled groups, which are either a nation state or state-sponsored.

As noted by Chen et al. [6], APT attacks consist of six phases: (1) reconnaissance and weaponization; (2) delivery; (3) initial intrusion; (4) command and control; (5) lateral movement; and (6) data exfiltration. Complimentary to this model, other works [7,8] consider attack trees to represent APTs as different paths may be used in parallel to get the foothold on the targeted resources. Thus, information flows are often used to detect APTs [9], along with anomaly detection, sandboxing, pattern matching, and graph analysis [10]. The latter implies that EDRs may serve as excellent means to counter APT attacks.

In many such attacks, threat actors use *fileless malware* [11], a particular type of malware that does not leave any malicious fingerprint on the filesystem of the victim as they operate in memory. The core idea behind this is that the victim will be lured into opening a benign binary, e.g., using social engineering, and this binary will be used to execute a set of malicious tasks. In fact, there are plenty of binaries and scripts preinstalled in Windows or later downloaded by the OS and are either digitally signed or whitelisted by the operating system and enable a set of exploitable functionalities to be performed. Since they are digitally signed by Microsoft, User Account Control (UAC) allows them to perform a set of tasks without issuing any alert to the user. These binaries and scripts are commonly known as *Living Off The Land Binaries and Scripts (and also Libraries)*, or LOLBAS/LOLBINS [12].

2.3. Cyber Kill Chain

Cyber kill chain is a model which allows security analysts to deconstruct a cyber attack, despite its complexity, into mutually nonexclusive phases [13]. The fact that each phase is isolated from the others allows one to analyze each part of the attack individually and create mitigation methods and detection rules that can facilitate defense mechanisms for the attack under question or similar ones. Moreover, blue teams have to address smaller problems, one at a time which is far more resource efficient than facing a big problem as a whole. In the cyber kill chain model, we consider that a threat actor tries to infiltrate a computer network in a set of sequential, incremental, and progressive steps. Thus, if any stage of the attack is prevented, then the attack will not be successful. Therefore, the small steps that we referred above are crucial in countering a cyber attack, and the earlier phase one manages to prevent an attack, the smaller impact it will have. While the model is rather flexible, it has undergone some updates to fit more targeted use cases, e.g., Internal Cyber Kill Chain to address issues with internal malicious actors, such as a disgruntled or disloyal employee.

MITRE's ATT&CK [14] is a knowledge base and model which tries to describe the behavior of a threat actor throughout the attack lifecycle from reconnaissance and exploitation, to persistence and impact. To this end, ATT&CK provides a comprehensive way to categorize the tactics, techniques, and procedures of an adversary, abstracting from the underlying operating system and infrastructure. Based on the above, using ATT&CK one can emulate threat scenarios (https://attack.mitre.org/resources/adversary-emulation-plans/accessed on 8 July 2021) or assess the efficacy of deployed defense mechanisms against common adversary techniques. More recently, Pols introduced the Unified Kill Chain (https://www.unifiedkillchain.com/assets/The-Unified-Kill-Chain.pdf accessed on 8 July 2021), which extends and combines Cyber Kill Chain and MITRE's ATT&CK. The Unified Kill Chain addresses issues that are not covered by Cyber Kill Chain and ATT&CK as, among others, it models adversaries' behaviors beyond the organizational perimeter, users' roles, etc.

3. Experimental Setup

In this section, we detail the preparation for our series of experiments to the EDRs. Because our goal is to produce accurate and reproducible results, we provide the necessary code where deemed necessary. To this end, we specifically design and run experiments to answer the following research questions:

- RQ1: Can state-of-the-art EDRs detect common APT attack methods?
- **RQ2:** Which are the blind spots of state-of-the-art EDRs?
- **RQ3:** What information is reported by EDRs and which is their significance?
- **RQ4:** How can one decrease the significance of reported events or even prevent the reporting?

Using ATT&CK as a knowledge base and model, one can model the behavior of the threat actor that we emulate as illustrated in Figure 1. Due to space limitations, we have opted to use a modified version of the standard ATT&CK matrix and used a radial circular dendrogram.

In this work, we perform an empirical assessment of the security of EDRs. The selected EDRs were selected based on the latest Gartner's 2021 report (https://www.gartner.com/en/documents/4001307/magic-quadrant-for-endpoint-protection-platforms accessed on 8 July 2021), as we included the vast majority of the leading EDRs in the market. The latter implies that we cover a big and representative market share which, in fact, drives the evolution and innovation in the sector. In our experiments, we opted to use the most commonly used C2 framework, Cobalt Strike (https://www.cobaltstrike.com/ accessed on 8 July 2021). It has been used in numerous operations by both threat actors and 'red teams' to infiltrate organizations [15].

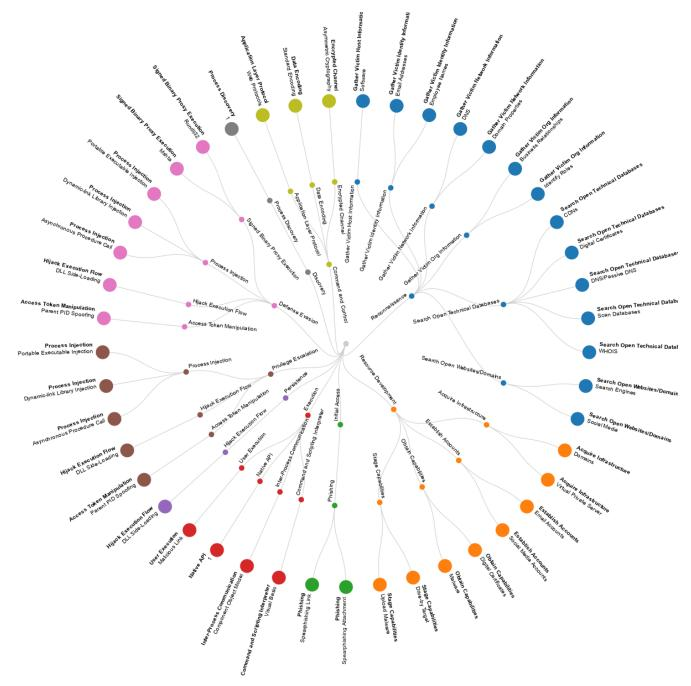


Figure 1. ATT&CK model of the emulated threat actor.

Moreover, we used a *mature* domain; an expired domain with proper categorization that will point to a VPS server hosting our Cobalt Strike team-server. This would cause less suspicion and hopefully bypass some restrictions as previous experience has shown with parked domains and expired domains (https://blog.sucuri.net/2016/06/spam-via-expired-domains.html, https://unit42.paloaltonetworks.com/domain-parking/ accessed on 8 July 2021). We issued a valid SSL certificate for our C2 communication from *Let's Encrypt* (https://letsencrypt.org/ accessed on 8 July 2021) to encrypt our traffic. Figure 2 illustrates our domain and its categorization.

Cobalt Strike deploys agents named 'beacons' on the victim, allowing the attacker to perform multiple tasks on the compromised host. In our experiments, we used the so-called *malleable C2 profile* (https://www.cobaltstrike.com/help-malleable-c2 accessed on 8 July 2021) as it modifies the beacon's fingerprint. This masks our network activity and

Domains \rightarrow Details							
a-banking.co	om						
	h Domain	Products	Analysian Sharing & Transfer	Advanced DNS			
DNS TEMPLATES	? Choose DNS Te	mplate 💌					
HOST RECORDS	?						
 Actions ▼ Filters Type 	Host	Value			TTL		
A Record	(Q	136.244.103.158			Automatic	î	
ADD NEW RECORD							
Check another U URL submitted:	<u>RL</u>						
<u>http://a-bankin</u>	ng.com/ [⊡]						
Current categori	ization:						
Finance Last Time Rated/Rev	viewed: > 7 days 😮						

our malware's behavior, such as the staging process; see Listing A1 in Appendix A. Please note that it has been slightly formatted for the sake of readability.

Figure 2. The domain pointing to our C2 Server (up) and its categorization (down).

3.1. Attack Vectors

We have structured four diverse yet real-world scenarios to perform our experiments, which simulate the ones used by threat actors in the wild. We believe that an empirical assessment of EDRs should reflect common attack patterns in the wild. Since the most commonly used attack vector by APT groups is emails, as part of social engineering or spear phishing, we opted to use malicious attached files which the target victim would be lured to execute them. Moreover, we should consider that, due to the high noise from false positives that EDRs report, it is imperative to consider the score that each event is attributed to. Therefore, in our work, we try to minimize the reported score of our actions in the most detailed setting of EDRs. With this approach, we guarantee that the attack will pass below the radar.

Based on the above, our hypothetical threat actor starts its attack with some spearphishing emails that try to lure the target user into opening a file or follow a link that will be used to compromise the victim's host. To this end, we have crafted some emails with links to cloud providers that lead to some custom malware. More precisely, the attack vectors are the following:

• A .cpl file: A DLL file which can be executed by double-clicking under the context of the rundl132 LOLBINS which can execute code maliciously under its context. The file has been crafted using CPLResourceRunner (https://github.com/rvrsh3ll/CPLResourceRunner accessed on 8 July 2021). To this end, we use a shellcode storage

technique using Memory-mapped files (MMF) [16] and then trigger it using delegates; see Listing 1.

- A legitimate Microsoft (MS) Teams installation that will load a malicious DLL. In this regard, DLL side-loading (https://attack.mitre.org/techniques/T1574/002/accessed on 8 July 2021) will lead to a self-injection, thus allowing us to "live" under a signed binary. To achieve this, we used the AQUARMOURY-Brownie (https://github.com/slaeryan/AQUARMOURY accessed on 8 July 2021).
- An unsigned PE executable file; from now on referred to as EXE, that will execute process injection using the "Early Bird" technique of AQUARMOURY into werfault.exe. For this, we spoofed the parent of explorer.exe using the PROC_THREAD_ATTRIBUTE_MITIGATION_POLICY flag to protect our malware from an unsigned by Microsoft DLL event that is commonly used by EDRs for processes monitoring.
- An HTA file. Once the user visits a harmless HTML page containing an IFrame, he will be redirected and prompted to run an HTML file infused with executable VBS code that will load the .NET code provided in Listing 2 and perform self-injection under the context of mshta.exe.

Listing 1. Shellcode execution code from CPLResourceRunner.

In what follows, we solely evaluate EDRs against our attacks. Undoubtedly, in an enterprise environment, one would expect more security measures, e.g., a firewall, an antivirus, etc. However, despite improving the overall security of an organization, their output is considered beyond the scope of this work.

3.2. Code Analysis

In the following paragraphs, we detail the technical aspects of each attack vector.

3.2.1. HTA

We used C# and the Gadget2JScript (https://github.com/med0x2e/GadgetToJScript accessed on 8 July 2021) tool to generate a serialized gadget that will be executed into memory; see Listing 2. ETWpCreateEtwThread is used to execute the shellcode by avoiding common APIs, such as CreateThread(). Note that, in the background, RtlCreateUserThread is used (https://twitter.com/therealwover/status/1258157929418625025 accessed on 8 July 2021).

Listing 2. Code to allocate space and execute shellcode via EtwpCreateEtwThread.

```
byte[] shellcode = { };
//xored shellcode
byte[] xored = new byte[] {REDACTED};
string key = "mysecretkeee";
shellcode = xor(xored, Encoding.ASCII.GetBytes(key));
uint old = 0:
// Gets current process handle
IntPtr procHandle = Process.GetCurrentProcess().Handle;
//Allocation and then change the page to RWX
IntPtr allocMemAddress = VirtualAllocEx(procHandle, IntPtr.Zero, (uint)shellcode.Length,
\rightarrow MEM COMMIT | MEM RESERVE.
PAGE_READWRITE);
VirtualProtectEx(procHandle, allocMemAddress, (UIntPtr)shellcode.Length,
→ PAGE_EXECUTE_READWRITE, out old);
//Write the shellcode
UIntPtr bytesWritten;
WriteProcessMemory(procHandle, allocMemAddress, shellcode, (uint)shellcode.Length, out
\rightarrow bytesWritten):
EtwpCreateEtwThread(allocMemAddress, IntPtr.Zero);
```

3.2.2. EXE File

The main idea behind this attack is a rather simplistic code injection using executing our shellcode using the QueueUserAPC() API before the main method. It will launch a *sacrificial* process with PPID spoofing and inject to that. The file will employ direct system calls in assembly to avoid hooked functions. It should be noted that the Windows Error Reporting service (werfault) is an excellent target for injection as a child werfault process may appear once a process crashes, meaning the parent can be arbitrary. This significantly impedes parent-child relation investigation. Notably, once used with the correct flags, it can avoid suspicions [17]. The relevant code can be found in Listing 3.

3.2.3. DLL Sideloading

In this case, we used the Brownie-Koppeling projects to create an evil clone of a legitimate DLL from system32 and added it to the folder of MS Teams so that our encrypted shellcode will be triggered under its process. Moreover, since MS Teams adds itself to the startup, this provides us persistence to the compromised host. Note that EDRs sometimes tend to overlook self-injections as they consider that they do not alter different processes.

In Listing 4, we illustrate the shellcode execution method. It is a classic CreateThread() based on local injection that will launch the shellcode under a signed and *benign* binary process. Unfortunately, the only problem, in this case, is that the DLL is not signed, which may trigger some defense mechanisms. In the provided code, one can observe the usage of VirtualProtect(). This was made to avoid direct RWX memory allocation. In Listing 5, we can see the usage of assembly syscalls.

Finally, it should be noted that, for the tests, the installation will be placed and executed in the Desktop folder manually. Figure 3 illustrates that MS Teams allows for DLL hijacking.

Listing 3. Execution of shellcode into a child process with CIG and spoofed PPID via the "EarlyBird" technique using Nt* APIs.

```
// Assign CIG/blockdlls attribute
DWORD64 CIGPolicy = PROCESS_CREATION_MITIGATION_POLICY_BLOCK_NON_MICROSOFT_BINARIES_ALWAYS_ON;
UpdateProcThreadAttribute(sie.lpAttributeList, 0, PROC_THREAD_ATTRIBUTE_MITIGATION_POLICY, &CIGPolicy, 8,
\rightarrow NULL, NULL);
//Open handle to parent process
HANDLE hParentProcess;
NTSTATUS status = NtOpenProcess(&hParentProcess, PROCESS_CREATE_PROCESS, &pObjectAttributes, &pClientId);
if (status != STATUS_SUCCESS) {
printf("[-] NtOpenProcess error: %X\n", status);
return FALSE:
}
// Assign PPID Spoof attribute
UpdateProcThreadAttribute(sie.lpAttributeList, 0,
PROC_THREAD_ATTRIBUTE_PARENT_PROCESS, &hParentProcess, sizeof(HANDLE), NULL, NULL);
// Injection Code
// Get handle to process and primary thread
HANDLE hProcess = pi.hProcess;
HANDLE hThread = pi.hThread;
// Suspend the primary thread
SuspendThread(hThread);
// Allocating a RW memory buffer for the payload in the target process
LPVOID pAlloc = NULL;
SIZE_T uSize = payloadLen; // Store the payload length in a local variable
status = NtAllocateVirtualMemory(hProcess, &pAlloc, 0, &uSize, MEM_COMMIT | MEM_RESERVE, PAGE_READWRITE);
if (status != STATUS_SUCCESS) {
return FALSE;
}
// Writing the payload to the created buffer
status = NtWriteVirtualMemory(hProcess, pAlloc, payload, payloadLen, NULL);
if (status != STATUS_SUCCESS) {
return FALSE;
7
// Change page protections of created buffer to RX so that payload can be executed
ULONG oldProtection;
LPVOID lpBaseAddress = pAlloc;
status = NtProtectVirtualMemory(hProcess, &lpBaseAddress, &uSize, PAGE_EXECUTE_READ, &oldProtection);
if (status != STATUS_SUCCESS) {
return FALSE;
}
\ensuremath{{//}} Assigning the APC to the primary thread
status = NtQueueApcThread(hThread, (PIO_APC_ROUTINE)pAlloc, pAlloc, NULL, NULL);
if (status != STATUS_SUCCESS) {
return FALSE;
}
//\ {\rm Resume} the thread
DWORD ret = ResumeThread(pi.hThread);
if (ret == OXFFFFFFFF)
return FALSE;
```

Listing 4. Local memory allocation and shellcode execution via CreateThread().

```
BOOL execute_shellcode(LPSTR payload, SIZE_T payloadLen) {
// Init some important variables
void* exec_mem;
BOOL ret;
HANDLE threadHandle;
DWORD oldProtect = 0;
// Allocate a RW memory buffer for payload
exec_mem = VirtualAlloc(0, payloadLen, MEM_COMMIT | MEM_RESERVE, PAGE_READWRITE);
// Write payload to new buffer
RtlMoveMemory(exec_mem, payload, payloadLen);
// Make new buffer as RX so that payload can be executed
ret = VirtualProtect(exec_mem, payloadLen, PAGE_EXECUTE_READ, &oldProtect);
// Now, run the payload
if (ret != 0) {
threadHandle = CreateThread(0, 0, (LPTHREAD_START_ROUTINE)exec_mem, 0, 0, 0);
WaitForSingleObject(threadHandle, -1);
}
return TRUE;
}
```

Listing 5. Sample direct syscalls in Assembly.

```
;Sample Syscalls
; ------
                  _____
; Windows 7 SP1 / Server 2008 R2 specific syscalls
; -----
NtWriteVirtualMemory7SP1 proc
mov r10, rcx
mov eax, 37h
syscall
\mathtt{ret}
NtWriteVirtualMemory7SP1 endp
NtProtectVirtualMemory7SP1 proc
mov r10, rcx
mov eax, 4Dh
syscall
\mathtt{ret}
NtProtectVirtualMemory7SP1 endp
```

1.5.1	Le count of Canadra Canadra C	Installey (Kanang Ali Santage)		MAIL NOT FOUND MAIL NOT FOUND	Deverse Access in ease Allow Server Access in ease Allow Deverse	es, Dispetition C es, Dispetitor C	pien. Optient: Optien	Pri Regione Peril, Atticulate a Regione Peril Atticulate a Regi	Bahanhoose R. Bahanho
1:53:56 1 Teams.exe 6136 1:53:56 1 Teams.exe 6136	CreateFile	Desktopliertutil.dll DesktopISSPICLI.DLL	NJ	AME NOT FOUND AME NOT FOUND	Desired Access: Read Attribut Desired Access: Read Attribut	es, Disposition: O es, Disposition: O	open, Options: Ope Open, Options: Ope	en Reparse Point, Attributes: n en Reparse Point, Attributes: n	ia, ShareMode: R ia, ShareMode: R
1:53:56 1 Teams.exe 6136	CreateFile	DesktopiCRYPTBASE.DLL	NJ	AME NOT FOUND	Desired Access: Read Attribut	es, Disposition: O	open, Options: Ope	in Reparse Point, Attributes: n	a, ShareMode: R
	in effect the	e last time you exit	ed Process N	1onitor:					×
Display entrie	es matching	these conditions:							
Architecture	\sim	is \vee				\sim	then	Include	\sim
Reset						Add		Remove	
Column	Re	elation	Value		Action				^
Resu	lt co	ntains	NOT FOUN	D	Include				
				-					
✓ ✓ Path	en	ids with	.dll		Include				

Figure 3. Using Process Explorer to find hijackable DLLs.

4. EDR Evaluation

In what follows, we evaluate eleven state-of-the-art EDRs against our attacks. To this end, we provide a brief overview of each EDR and its features. Then, we proceed reporting which features were enabled and discuss how each of them performed in the attack scenario. EDRs are listed in alphabetical order.

4.1. Carbon Black

Carbon Black is one of the leading EDR solutions. Its true power comes from its telemetry and its ability to extensively monitor every action performed on a system, such as registry modifications, network connections, etc., and, most importantly, provide an SOC-friendly interface to triage the host. Based on the telemetry collected from the sensor, a comparison to several IoCs. The latter will be aggregated into a score which, depending on its value, will trigger an alert. Moreover, when considering EDRs, configuration plays a vital role. Therefore, in this case, we have a custom SOC feed for detections based on IOCs that Carbon Black processes. In addition, the feeds can be query-based, meaning that alerts will be produced based on results yielded by searches based on the events that Carbon Black processes, including but not limited to, registry modifications, network connections, and module loadings.

This EDR relies heavily on kernel callbacks and a lot of its functionalities reside in its network filtering driver and its file system filtering driver. For several detections, usermode hooks are also used. As an example, consider the detection of memory dumping (DUMP_PROCESS_MEMORY). As mentioned in Carbon Black's documentation, userland API hooks are set to detect a process memory dump. Another example is the detection of script interpreters loaded into memory (HAS_SCRIPT_DLL). As mentioned in the documentation, a driver routine is set to identify processes that load an in-memory script interpreter.

4.1.1. Enabled Settings

Carbon Black Response is different in terms of logic and use case. Its main purpose is to provide telemetry and not to proactively act. Moreover, its scope is to assist during an investigation as it does not include blocking capabilities but is an SOC-friendly software that gives in-depth visibility. Its power is closely related to the person behind the console as, beyond triaging hosts, its detection rely on feeds that can be customized and produce alerts. In our case, we used some default feeds, such as ATT&CK feed and Carbon Black's Community Feed, as well as a custom corporate feed.

4.1.2. CPL

As illustrated in Figure 4, an alert was triggered due to the abnormal name, location, and usage of Shell32.dll. Carbon Black is well aware of malicious .cpl files in this case, but it cannot clearly verify whether this activity is indeed malicious. Therefore, the event is reported with a *low* score. Figure 5 illustrates, on the right side, the IOCs that were triggered.

		mshta.exe c.twindowstayswow64mshta.exe	desktop-7atvcob (windows) Interface IP: 172.16.61.238 Server Comms IP: 176.58.195.76	Report: Privilege Escalation - Svchost Launching HTA (CVE 2017-0199), Feed: cbcommunity	61
	-	mshta.exe c'windowsisyswow64mshta.exe	desklop-7atvcob (windows) Interface IP: 172.16.61.238 Sarvar Commo IP: 176.68.106.76	Report: Defense Evasion - Suspicious HTA Module Load, East! bRoadvancedtbreate	54
(rundli32.exe c1windowsloystem32irundli32.exe	desktop-7atvcob (windows) Interface IP: 172.16.61.238 Server Comms IP: 176.58.195.76	Report: Defense Evasion - Dil Load with Control: RunDil - Unusual Location, Feed:	

Figure 4. All alerts produced in Carbon Black.

Process Host User rundil32.exe desktop-7atvcd Command Line - Copy "C:Windows\system32\rundil32.exe" Shell32.	Logon Type State Last Activi 1g 13 minute dll.Control_RunDLL "C:\Users\Administrator\Des	s ago 38 minutes		Addona •
• • Ø	control exe	rundit32 exe	rundit52 exe	Defense Evasion - Signed Binary Proxy Execution - shell32.dll - Control_RunDLL Score 45 5-13-2020 Score 45 0 cburfwer143q=%28cmdline%3Ashell32 ATT&CK Framework 1 report(s) Defense Evasion - Control Panel Items - Possible Malicious CPL Invocation #2 Score 40 0 cburfwer143q=%28process_name%3Arun 10:14:2020 Score 40 0 cburfwer141q=%28process_name%3Arun 11:5-2020 Score 50 0 cburfwer143q=%28process_name%3Arun

Figure 5. CPL's IOCs produced by Carbon Black.

4.1.3. HTA

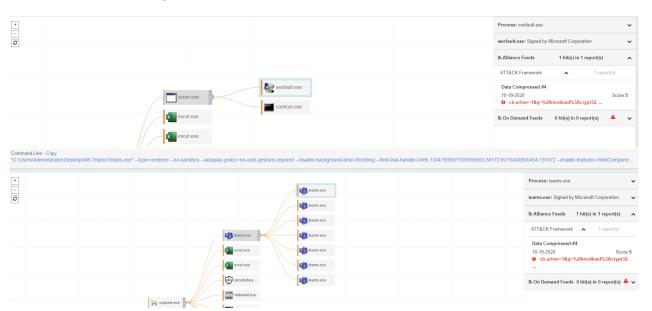
The .hta file was detected due to its parent process as a possible CVE and for a suspicious loaded module. Carbon Black is aware of both LOLBAS and LOLBINS and detected it in a timely manner, see Figure 6.

Process Command Line - Copy mshta.exe C:\Windows\SysWOW64\mshta.e:	Host two Embedding desktop-7atvcc utes ago 43 minutes	Action
+	mshta.exe	Carbon Black Community Feed A 1 report(s)
- 0	ditort ere multiple and the analysis of the a	Privilege Escalation - Svichost Launching HTA (CVE 2017 0199) 9-28-2020 Score 1 0 cb.ur/ver-1&q-process_name%3Amshta
	dihost.exe	ATT&CK Framework ATTeport(s)
	speechant	Data Compressed #4 10-19-2020 Churlver=1&q=%28modload%3Acrypt32
	the stuices	Carbon Black Advanced Threats Feed 🔺 1 report(s)
	Brichost exe Declarost	Defense Evasion - Suspicious HTA Module Load 10-14-2020 Score I © cb.urtver-18q=%28process_name%3Amsh

Figure 6. Carbon Black findings for HTA.

4.1.4. EXE-DLL

Regarding the other two attack vectors, no alerts were raised. Nevertheless, their activity was monitored normally and produced telemetry that the host communicates, despite being able to communicate successfully to our domain. Finally, it should be noted



that the PPID spoofing did not succeed against Carbon Black. Results may be seen is Figure 7.

Figure 7. The findings of Carbon Black for the EXE and DLL attack vectors.

4.2. CrowdStrike Falcon

CrowdStrike Falcon combines some of the most advanced behavioral detection features with a very intuitive user interface. The latter provides a clear view of the incident itself and the machine's state during an attack through process trees and indicators of attacks. Falcon Insight's kernel-mode driver captures more than 200 events and related information necessary to retrace incidents. Besides the classic usage of kernel callbacks and usermode hooks, Falcon also subscribes to ETWTi (https://www.reddit.com/r/crowdstrike/ comments/n9to1b/interesting_stuff/gxq0t1t accessed on 8 July 2021).

When it comes to process injections, most EDRs, including Falcon, continuously check for Windows APIs like VirtualAllocEx and NtMapViewOfSection prior to scanning the memory. Once Falcon finds any of these called by any process, it quickly checks the allocated memory and whether this was a new thread created from a remote process. In this case, it keeps track of the thread ID, extracts the full injected memory and parses the .text section, the Exports section, the PE header, the DOS header and displays the name of the PE, start/stop date/time, not limited to the export address of the loaded function.

As for the response part, it provides extensive real-time response capabilities and allows the creation of custom IOAs based on process creation, network connections, and file creation, among others.

4.2.1. Enabled Settings

For this EDR, we used an aggressive policy enabling as much features as possible. It was a policy already used in a corporate environment with its goal being maximum protection and minimum disruption.

4.2.2. DLL-CPL-HTA

None of these three attack vectors produced any alerts and allowed the Cobalt Strike beacon to be executed covertly.

4.2.3. EXE

Quite interestingly, the EXE was detected, although direct system calls were used to bypass user-mode hooking. Note that the alert is of medium criticality. In addition, please note the spoofed parent process in Figure 8.

		Viet	w as Process Tree 🕏	
	WerFault.exe) © (
	🖒 Unassigned	🕑 New	(+) Comment	
	DESKTOP-8KHA107	Network contain	Create IOA exclu	
	Execution Details			
USERINIT.EXE	DETECT TIME Feb. 1	3, 2021 15:33:23		
© explorer.exe	HOSTNAME DESK	TOP-8KHA107		
© © © •	HOST TYPE Works	tation		
WERFAULTEXE	USER NAME DESK	TOP-8KHA107\Dev		
	ACTION TAKEN	Process killed		
	severity 💕 Me	dium		
	овјестиче Кеер	Access		
	TACTIC & Defen	se Evasion via Process Inje	ction	
	TECHNIQUE ID T1055			

Figure 8. CrowdStrike catching the 'Early-Bird' injection despite the use of direct syscalls.

4.3. ESET PROTECT Enterprise

ESET PROTECT Enterprise is a widely used EDR solution that uses behavior and reputation systems to mitigate attacks. Moreover, it uses cloud sandboxing to prevent zeroday threats and full disk encryption for enhanced data protection. The EDR uses real-time feedback collected from million of endpoints using, among others, kernel callbacks, ETW (Event Tracing for Windows), and hooking. ESET PROTECT Enterprise allows fine-tuning through editing XML files and customizing policies depending on users and groups. For this, blue teams may use a file name, path, hash, command line, and signers to determine the trigger conditions for alerts.

We used ESET PROTECT Enterprise with the maximum available predefined settings, as in Figure 9, without further fine tuning.

1 🗅 Antivirus - Maximum security
2 🗅 Visibility - Invisible mode

Figure 9. ESET PROTECT Enterprise settings.

4.3.1. Enabled Settings

For this EDR, we used the predefined policy for maximum security, as stated by ESET in the console. This makes use of machine learning, deep behavioral inspection, SSL filtering, and PUA detection, and we decided to hide the GUI from the end user.

4.3.2. EXE-DLL

Both these attack vectors were successfully executed, without the EDR blocking and reporting any alert; see Figure 10.

37.120.203.85	192.168.7.116	UniPiAPT	eset	DESKTOP-1F4UN90	Teams.exe	1960	x64	2 s
37.120.203.85	192.168.7.116	UniPiAPT	eset	DESKTOP-1F4UN90	Teams.exe	2580	x64	166ms
37.120.203.85	192.168.7.116	UNIPIAPT	eset	DESKTOP-1F4UN90	Teams.exe	2960	x64	2 s
37.120.203.85	192.168.7.116	UniPiAPT	eset	DESKTOP-1F4UN90	Teams.exe	5332	x64	502ms
37.120.203.85	192.168.7.116	UniPiAPT	eset	DESKTOP-1F4UN90	werfault.exe	5604	x64	2 s
37.120.203.85	192.168.7.116	UniPiAPT	eset	DESKTOP-1F4UN90	Teams.exe	6796	×64	25

Figure 10. Bypassing ESET PROTECT Enterprise with the EXE and DLL attacks.

4.3.3. CPL-HTA

The CPL and HTA attacks were correctly identified and blocked by ESET PROTECT Enterprise; see Figures 11 and 12, respectively. It should be noted that the memory scanner of ESET correctly identified malicious presence but falsely named the threat as Meterpreter.

Antivirus application		C C desktop-1f4un90 Select tags	
Occurred Occurrences Circumstances First seen on Restart needed	2021 Jun 21 073104 Total 1 ⊘ Resolved 1 ເ⊘ Handled by product 1	FQDN Last connected time Unrecolved detections Alerts Parent group SHOW DETALS	DESKTOP-1F4UN90 2021 Jun 21 073151 0 No alerts /All/Lost & found
🗅 File			
Hash	6056CDB5F4312B240A62F5F4C545C79E0678815E 🗸		
Name	Win32/RiskWare.Meterpreter.Agent.O		
Detection Type	application		
Object type	fie		
Uniform Resource Identifier (URI)	mshta.exe(6124)		
Process name	C:\Windows\SysWOW64\mshta.exe		
User name	DESKTOP-1F4UN90\eset		
∽ Scan			
Scanner	Advanced memory scanner		
Detection engine version	23496 (20210621)		
Current engine version	23496 (20210621)		
Scan targets			
Number of scanned items			
Infected			
Cleaned			
Time of completion			
Action	cleaned		
Action error			
Observed worldwide	ESET LiveGrid®)		

Never seen in LiveGrid®

Figure 11. ESET PROTECT Enterprise detects the HTA attack.

P Antivirus trojan		Gesktop-114un90 Select tags	
Occurred Occurrences Circumstances First seen on Restart needed	2021 Jun 21 06:35:55 trait 1 OC Introduct 9 Vitradicel by product 1 Event occurred on a new jorested Re. 2021 Jun 21 06:35:33 ros	FGDN Las connected time Upresolved detections Alerts Parent group SHGW (DTMLS	DESKTOP-TH4/M80 2021 Jun 22 073-151 0 No elents /Alfricet & found
🗅 File			
Hash	E9D8E2782385FD8F2FCDF9904407148FB41EA671 V		
Name	MSIL/Kryptik.XOL		
Detection Type	trojan		
Object type	file		
Uniform Resource Identifier (URI)	file////Ci/Users/eset/Desktop/update.cpl		
Process name	C/Windows/explorer.exe		
User name	DESKTOP-1F4UN90veset		
℅ Scan			
Scanner	Real-time file system protection		
Detection engine version	23495 (20210620)		
Current engine version Scan targets	23496 (20210621)		
Number of scanned items			
Infected			
Cleaned			
Time of completion			
Action	cleaned by deleting		
Action error			
Observed worldwide ()	ESET LiveGrid®)		

Never seen in LiveGrid®

Figure 12. ESET PROTECT Enterprise detects the CPL attack.

4.4. F-Secure Elements Endpoint Detection and Response

F-Secure Elements EDR collects behavioral events from the endpoints, including file access, processes, network connections, registry changes, and system logs. To achieve this, the EDR uses Event Tracing for Windows. While F-Secure Elements EDR uses machine learning for correlating information, human intervention from cyber-security experts

is often used. The EDR also features built-in incident management. Moreover, after a confirmed detection, F-Secure Elements EDR has built-in guidance to facilitate users in taking the necessary steps to contain and remediate the detected threat.

Enabled Settings

In terms of our experiments, all features were enabled, including DeepGuard. We also included browsing control based on reputation, and the firewall was up and running. Notably, all of the launched attacks were successful, and F-Secure Elements EDR reported no alerts; see Figure 13.





Figure 13. F-Secure Elements EDR console after launching our attacks reports no security event.

4.5. Kaspersky Endpoint Detection and Response-KEDR

Kaspersky's EDR (KEDR) is a highly tunable EDR, collaborating with other endpoint protection systems, even from different vendors. This way, the latter try to address broader attacks, while KEDR focuses on advanced attacks. Beyond the traditional hooking mechanisms, this EDR allows endpoints to use advanced pre-processing and sandboxing, which are more computationally intensive. Moreover, it features tools for incident investigation, proactive threat hunting and attack response. Logs and events are sent to the central node, but further telemetry is sent when deemed necessary by the central node, significantly reducing the central node's overall network and storage cost. Moreover, KEDR uses kernel hooking using a specialized hypervisor. This comes with several downsides as it requires virtualization support (https://github.com/iPower/KasperskyHook accessed on 8 July 2021).

4.5.1. Enabled Settings

In our experiments, we enabled all security-related features in every category. However, we did not employ any specific configuration for Web and Application controls. More precisely, we created a policy and enabled all options, including behavior detection, exploit and process memory protection, HIPS, Firewall, AMSI, and FileSystem protection modules. The actions were set to block and delete all malicious artifacts and behaviors.

4.5.2. CPL-HTA-EXE

In the case of CPL, HTA, and EXE attack vectors, KEDR identified and blocked our attacks in a timely manner; see Figure 14. More precisely, the EXE and CPL processes were killed after execution, while the HTA was blocked as soon as it touched the disk.

Booked	Result description: Blocked Type: Trojan Name: MEM:Trojan Win64 Cobalt gen User: CMCIMAdministrator (Active user) Object: System Memory Reason: Dangbase action Database release date. 6/19/2021 3:04:00 PM				
Malicious object detected	Result description: Detected Type: Trojan Name: MEM.Trojan.Win64.Cobalt.gen User: CNCUM/Administrator (Active user) Object: System Memory Resson: Expert analysis Database release date. 619(2021.3.04.00 PM				
Bocked	Result description: Blocked Type: Trojan Name: MEM.Trojan.Win32.SEPEM.gen User: CNCLMI.Administrator (Active user) Object: System Memory Ressors: Dangerous action Database release date. 6/19/2021.3.04.00 PM	Bioched	Result description: Blocked Type: Troban Name: McKi Trojan, Win72, SSPEH gen User: CHCIMI, daministrator (Active user) Clights: System Memory Resson: Dangeroug action Database release date (1/97/021, 304.00 PM	Blocked	Result description: Blocked Type: Trojan Name: MEM Trojan, Win32 Conseter gen Urer: CNCUMAdeministrator (Active user) Object: System Memory Reason: Deregnout action Database release date: 6/19/2021 3:04:00 PM
Malicious object detected	Result description: Detected Type: Trojan Name: MEMTrojan Win32 SEPEM gen User: CNCIM/Administrator (Active user) Object: System Memory Reason: Expert analysis Database release date. 6/19/2021 3:04:00 PM	Maincous object detected	Result description. Detected Type: Trojan Name: McHingan: Win23:SSPEH.gen USDEC: System Monator Active user! Object: System Amorator Rescon: Expert analysis Database release date: 6/19/2021.3:04:00 PM	Malicious object detected	Result description: Detected Type: Trojan Varre: MRM:Trojan Win32.Cometer gen User: CNCINIAdministrator /Active user) Object: Stysher Mamory Reason: Expert analysis Database refease date: 6/19/2021 3/0400 PM
		06/20/2012 3 50 29 wm Interconsultient selected	Ruck documents freemed Type Tages (All Tages All Capitol (Capital Capital Capital All Capitol (Capital Capital Capital All Capitol Object) (Capital All Capitol (Capital Capital Capital Capital Capital Capital All Capital Capital Capital Capital (Capital Capital Capital Capital Capital Capital Capital Capital (Capital Capital Capital Capital Capital Capital Capital Capital Capital Capital Capital Capital Capital Capital Capital Capital Capital (Capital Capital Capital (Capital Capital Capit		
		OUCESTEL 3.4702 em Calence download non-blocked	Read decayater Booled Syste Faque Near e-Rijk Trans foat Majerran Uerr (SIN Manatoski Silcher ver Object Fild Jahren Stratistister Deckommen eine decayatereit Na Deckommen eine decayatereit Na Deckommen eine decayatereit Silcher Stratististe March Seit Informational seiter Silcher March Seit Informational seiter Silcher March Seiter Underschaften desattereiter		
		Q6/25/2821 3-47 02 eve Miticious attent detected	Russi description Detected Types Taglio. None « All Taglio Stagle Edgent (pm) (box « CAURA descriptions) School (pm) (box « CAURA descriptions) School (pm) Russi Photome Isering Descriptions) (Photome Isering Descriptions) (Photome Isering School CAURADALISTICTIONO2014/BBD2/B402/B402/B402/B402/B402/B402/B402/B40		
		OKODOZEZ 3.4702 em Câneci doveloud non blocked	Raud deruppen Backed Type Tage Name Heit Rann Sugt Algent gen ber (2007 Marthanis Micher seint Dieter Ein Jaharen zum Ansternet in a Berketze erwandensterferterbeszeite Backersteiten Hatt Seinter Ein der Backersterferterbeszeiten Backersteiten Hatt Mich zum Backersterbeszeiten Backersteiten Hatt Mich zum Backersterbeszeiten Hatt Mich zum Backersterbeszeiten Hatt Mich zum Backersterbeszeiten Hatt Hatt der Backer		
		06/05/0821 3 47 03 em Malicious abject detected	Final discription Detected Type: Trape Name Hill/RTicipin Script Edgentigen User: Child/Rubaningstool Mattee seld Orgent: Mail: An eleming com National particular Orgent: Mail: An eleming com National particular Scripting Scri		

Figure 14. Screenshots from KEDR illustrating the malicious activity that it detected and blocked.

4.5.3. DLL

Our DLL attack was successfully launched, and no telemetry was recorded by KEDR.

4.6. McAfee Endpoint Protection

McAfee Endpoint Protection is among the most configurable and friendly to the technical user solutions, it allows reacting to specific process behaviors, i.e., remote memory allocation, but also to proactively eliminate threats by reducing the options an attacker has based on a handful of options, such as blocking program registration to autorun. We decided to leverage this configurability and challenge McAfee to the full extend and only disabled one rule blocking execution from common folders, such as the Desktop folder. The rationale behind this choice is usability since activating this rule would cause many usability issues in an everyday environment.

In our experiments, we managed to successfully bypass the restrictions using our direct syscalls dropper and allocate memory remotely, as well as execute it. The latter is an indicator that the telemetry providers and processing of the information is not efficient.

4.6.1. Enabled Settings

For this EDR, we decided to challenge McAfee since it offers a vast amount of settings and a lot of option for advanced users, such as memory allocation controls, etc. It was also quite interesting that some policies were created by default to block suspicious activities, such as our HTA's execution. We opted to enable all options without exception, apart from one that was block execution from user folders and would cause issues in a corporate environment.

An excerpt of the settings that were enabled is illustrated in Figure 15.

Action Enforcement

Select the reputation threshold for the following actions:

- Trigger Dynamic Application Containment when reputation threshold reaches:
 Might Be Malicious
- Block when reputation threshold reaches:

Most Likely Malicious 🛛 👻

☑ Clean when reputation threshold reaches:

Known Malicious 🗸 🗸

🔀 Enable enhanced remediation

 $\hfill \square$ Monitor and remediate deleted and changed files

DYNAMIC APPLICATION CONTAINMENT

Containment Rules

Deselecting both Block and Report will disable the rule.

Block	Report	Name	
×	×	Accessing insecure password LM hashes	
×	×	Accessing user cookie locations	
×	×	Allocating memory in another process	
×	×	Creating a thread in another process	
×	×	Creating files on any network location	
Contained Applic	ations		
Process		Dath	MD5 bash

Figure 15. An excerpt of the settings that were enabled in McAfee Endpoint Protection.

4.6.2. HTA-CPL

Both HTA- and CPL-based attacks were identified and blocked. However, it should be noted that the HTA attack was blocked due to the applied policy of blocking execution of all HTA files; see Figure 16.

DESKTOP-T611S90\mc ran C:\Program Files (x86)\Internet Explorer\iexplore.exe, which tried to access the file

C:\Users\mc\AppData\Local\Microsoft\Windows\INetCache\Low\IE\HUHZNJ4I\payment[1].... violating the rule "IE Envelope - HTML Application Execution", and was blocked. For information about how to respond to this event, see KB85494.

Figure 16. McAfee Endpoint Protection blocking the HTA attack.

4.6.3. EXE-DLL

Both the EXE- and DLL-based attacks were successfully executed without being identified by the EDR nor producing any telemetry.

4.7. Sentinel One

Sentinel One has sophisticated AI-based behavioral analysis features that make stealth infiltration and tool execution rather difficult. Among others, Sentinel One collects ETW telemetry and monitors almost all parts of the system. It uses kernel callbacks to collect information, such as process creation, image load, thread creation, handle operations, and registry operations. It also produces detailed attack paths and process tree graphs.

Our results indicate that the Sentinel One has severe issues in handling PowerShellbased post-exploitation activities. Thus, one could easily run tools, such as PowerView, using the powershell command of Cobalt Strike and some IEX cradles.

4.7.1. Enabled Settings

For this solution, we decided to enable all the features needed using the buttons in the console to use its engines, including static and behavioral AI, script, lateral movement, fileless threat detection, etc. Moreover, we enabled all the features Deep Visibility provides apart from the full disk scan and data masking. We also chose to kill processes and quarantine the files.

4.7.2. EXE-HTA-CPL

Notably, none of these attack vectors issued an alert to Sentinel One.

4.7.3. DLL

As soon as the folder with the MS-Teams installation touched the disk, an alert was triggered, indicating that the malicious DLL was unsigned, and this could be a potential risk.

As it can be observed in Figure 17, the high entropy of our DLL was detected as an IoC. The IoC was correct as our shellcode was AES encrypted. It should be noted that previous experiments with Sentinel One with low entropy files (using XOR encoding) passed the test without any issues, implying that the actual issues were due to the high entropy of the DLL.

THRE	AT INDICATORS (5)	NOT	ES					
			Q					
Abnormaliti	es							
	y contains abnormal section names w s created with non-standard developm							
Hiding/Stea	Ithiness							
The major or packing	ity of sections in this PE have high en 3.	tropy, a sig	gn of obfuscation					
This binary may contain encrypted or compressed data as measured by high entropy of the sections (greater than 6.8).								
		ed data as	measured by					
		ed data as	measured by					
high entro								
high entro General This binar	py of the sections (greater than 6.8).							
high entro General This binar This binar	y imports functions (greater than 6.8). y imports functions used to raise kern y imports debugger functions.		ons.					
high entro General This binar This binar	y imports functions (greater than 6.8). y imports functions used to raise kern y imports debugger functions.		ons.					
high entro General This binar This binar HREATFILE NAME USP10.all	y imports functions (greater than 6.8). y imports functions used to raise kern y imports debugger functions.	el exceptio	ONS. Coev Details Download Threat F					
high entro General This binar This binar This binar the accuments	y imports functions used to raise kern y imports debugger functions.	el exceptio	Copy Details Download Threat F Agent Policy On-Write Static Al - Suspicious					
high entro General This binar This binar This binar	y imports functions used to raise kern y imports debugger functions.	el exceptio	ODDS. Coev Details Download Threat F Agent Policy On-Write Static AI - Suspicious Static					
high entro General This binar This binar This binar This binar This binar	y imports functions used to raise kern y imports debugger functions.	el exceptio	ODDS. Coev Details Download Threat F Agent Policy On-Write Static AI - Suspicious Static					
high entro General This binar	y imports functions used to raise kern y imports debugger functions.	el exceptio	Coor Details Download Threat F Agent Policy On-Write Static AI - Suspicious Static Malware					

Figure 17. Sentinel One reporting the DLL attack.

4.8. Sophos Intercept X with EDR

Sophos Intercept is one of the most well-known and trusted AVs/EDRs. It has been previously used as a test case for user-mode hook evasion (https://www.mdsec.co.uk/2020/08/firewalker-a-new-approach-to-generically-bypass-user-space-edr-hooking/ accessed on 8 July 2021). The EDR version provides a complete view of the incidents and really detailed telemetry, as well as a friendly interface with insightful graphs. Some of its features can be seen Figure 18.

4.8.1. Enabled Settings

In the case of Sophos, the configuration was simple and intuitive for the user. Therefore, we enabled all offered features, which provided protection without usability issues.

4.8.2. EXE

This was the only vector that worked flawlessly against this EDR. In fact, only a small highlight event was produced due to its untrusted nature because it was not signed. PPID spoofing worked, and no alerts were produced, but the activities of werfault.exe were logged by Sophos, e.g., the connection to our domain. See Figure 19.



Figure 18. The settings for Sophos.

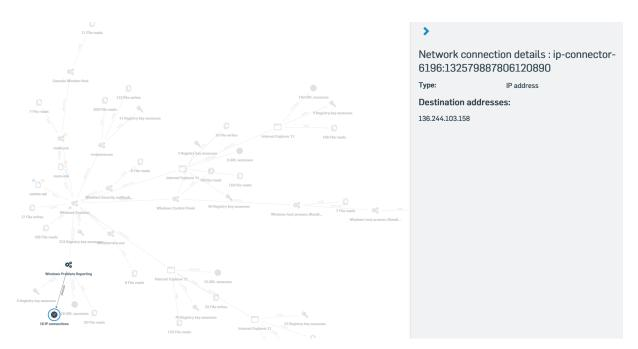


Figure 19. Executable was able to run the shellcode and connect to the C2.

4.8.3. DLL

Unfortunately, the malicious DLL could not be loaded, yet the EDR produced no alert. Interestingly, the application was executed normally without the DLL in the folder. We assume that there might be some interference due to the EDR's process protection features as the payload was functioning normally.

4.8.4. CPL

As soon as the .cpl file was executed, an alert was produced, the process was blocked, and the attack path in Figure 20 was created. As it can be observed, detailed telemetry was produced about the system's activities.

	Threat Analysis Center - ML/PE-A Deververy / Threat Analysis Center Dashboard / Detected Threat Cases / ML/PE-A								
Ţ	\rightarrow ϕ_{o}^{o} \rightarrow	D	→ 0	\rightarrow					
DESKTOP-LNBELHB 172.16.61.241	Root Cause Windows Explorer	Beacon update.cpl	Detected Feb 17, 2021 12:40 AM	Not cleaned					
Summary		Suggested	next steps						
Detection name: Root cause: • Possible data involved: • Where: When:	ML/PE-A explorer.exe 1 business file On DESKTOP-LNBELHB that belongs to DESKTO LNBELHB\sophos Detected on Feb 17, 2021 12:40 AM	See graph below	cess that we've marked with an "uncertain" reput r for details se while you investigate ()	Priority: Medium • Status: New • tation.					
Analyze Case record Filters: Processes Other f		Interest Difference in the second sec	De rando. → Q Martin Versenanase.	Show full graph 🗸					

Figure 20. CPL was blocked by Sophos. Details and graph.

4.8.5. HTA

As soon as the iexplore.exe visited and downloaded the hta file, its actions were blocked, and detailed attack telemetry was produced once again. See Figures 21 and 22.

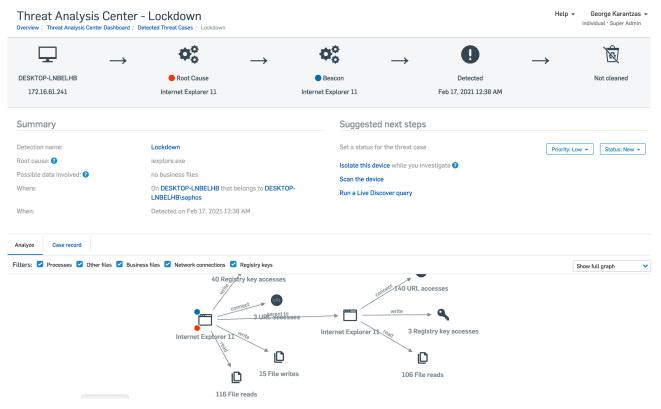


Figure 21. HTA was blocked by Sophos. Details and graph.

a-banking.com/favicon.ico	URL	-	1
a-banking.com	DNS domain name		9
a-banking.com/search	URL		18
a-banking.com/ebanking/payment.hta	URL	+	1
a-banking.com/ebanking/payment.html	URL		1

Figure 22. Network connections to our domain as logged by Sophos.

4.9. Symantec Endpoint Protection

Symantec Endpoint Protection is a well-known solution and among the most used ones in multiple industries. It combines a highly sophisticated static detection engine with emulators. The latter considers anti-evasion techniques, addressing packed malware obfuscation techniques, and detects the malware that is hidden inside even custom packers. Symantec Endpoint Protection uses a machine learning engine to determine whether a file is benign or malicious through a learning process. Symantec Security Response trains this engine to recognize malicious attributes and defines the machine learning engine's rules to make detections. Symantec leverages its cloud service to confirm the detection that the machine learning engine made. To protect endpoint devices, it launches a specially antimalware mechanism on startup, before third-party drivers initialize, preventing the actions of malicious drivers and rootkits, through an ELAM driver (https://docs.microsoft.com/ en-us/windows-hardware/drivers/install/elam-driver-requirements accessed on 8 July 2021). The EDR is highly configurable and easy to adapt to everyday enterprise life, with a powerful HIDS and network monitoring which enable it to identify and block networkbased lateral movement, port scans, as well as common malware network behavior, e.g., meterpreter's default HTTPS communication.

4.9.1. Enabled Settings

We enabled the default features using the default levels of protection. They were enough to provide adequate protection without causing issues.

4.9.2. HTA

In our attacks, Symantec Endpoint Protection managed to identify and block only the HTA attack; see Figure 23. However, no alert was raised to the user.

	Symantec En	dpoint Protection is ana	yzing the risks.						
5	Filename payment[1].hta	Risk ISB.Heuristic!g	Action Pending Analysis	Risk Type Heuristic Virus	Logged By Auto-Protect s	Original Location C:\Users\sep\AppData\Local\N	Mic	Computer DESKTOP-CIS8	User sep

Figure 23. Identified and blocked HTA attack from Symantec Endpoint Protection.

4.9.3. CPL-EXE-DLL

All three attack vectors (CPL, EXE, and DLL) were successful, without the EDR identifying, blocking them, or producing any alert.

4.10. Trend Micro Apex One

Apex One is a well-known solution and ranked among the top ones on Gartner's table. Its overall features, beyond the basic protection and firewall capabilities, include predictive machine learning, and it can also be used for offline protection. The lightweight, offline model helps to protect the endpoints against unknown threats even when a functional Internet connection is not unavailable. Security Agent policies provide increased real-time protection against the latest fileless attack methods through enhanced memory scanning for suspicious process behaviors. Security Agents can terminate suspicious processes before any damage can be done. Enhanced scan features can identify and block ransomware programs that target documents that run on endpoints by identifying common behaviors and blocking processes commonly associated with ransomware programs. You can configure Security Agents to submit file objects containing previously unidentified threats to a Virtual Analyzer for further analysis. After assessing the objects, Virtual Analyzer adds the objects it determined to contain unknown threats to the Virtual Analyzer Suspicious Objects lists and distributes the lists to other Security Agents throughout the network. Finally, Behavior Monitoring constantly monitors endpoints for unusual modifications to the operating system and installed software.

According to our research, Apex One uses network, kernel callbacks, and hooking; in both kernel and usermode, ETW, and AMSI to perform behavioral detection. More specifically, for ETW, Apex One uses a data collector called TMSYSEVT_ETW.

4.10.1. Enabled Settings

In Apex One, we leveraged as much features as possible that were presented in the policy editor, such as the EDR's smart scanning method, intelliscan, scanning of compressed files, OLE object scanning, intellitrap (a feature used to combat real time compression of malware), ransomware protection (behavioral protection against ransomware, not needed for our tests), anti-exploit protection, monitoring of newly encountered programs, C&C traffic filtering, and, of course, predictive machine learning. Finally, we configured the EDR to block all malicious behavior.

4.10.2. EXE-DLL

Both EXE and DLL attacks were successfully launched. Apex One did not identify nor block them, and no alerts were raised by the EDR.

4.10.3. CPL-HTA

While the HTA attack was launched, Apex One identified the threat and blocked it; however, it did not raise any alert, as shown in Figure 24. On the contrary, the CPL attack was detected, blocked, and triggered the proper alert; see Figure 25.

37.120.203.85	192.168.7.118	UniPIAPT	tm	DESKTOP-6LGUT9C	Teams.exe	800	x64	15
37.120.203.85	192.168.7.118	UNIPIAPT	tm	DESKTOP-6LGUT9C	Teams.exe	2436	x64	728ms
37.120.203.85	192.168.7.118	UniPiAPT	tm	DESKTOP-6LGUT9C	rundli32.exe	5172	x86	580ms
37.120.203.85	192.168.7.118	UniPiAPT	tm	DESKTOP-6LGUT9C	Teams.exe	7768	x64	15
37.120.203.85	192.168.7.118	UNIPIAPT	tm	DESKTOP-6LGUT9C	Teams.exe	9488	x64	25
37.120.203.85	192.168.7.118	UNIPIAPT	tm	DESKTOP-6LGUT9C	werfault.exe	10268	x64	2 s
37.120.203.85	192.168.7.118	UniPiAPT	tm	DESKTOP-6LGUT9C	Teams.exe	10296	x64	513ms
37.120.203.85	192.168.7.118	UniPiAPT	tm	DESKTOP-6LGUT9C	Teams.exe	10920	x64	15

Figure 24. HTA attack against Apex One.

DETECTION NAME	DETECTION TYPE	OBJECT NAME	HASH	SIZE [B]	FIRST OCCURRED
MSIL/Kryptik.XOL	trojan	file://C:\Users\eset\Desktop\update.cpl	e9d8e27b23b5fd8f2fcdf9904407148fb41	163840	2021 Jun 21 06:35:53

Figure 25. Detected and blocked CPL attack against Apex One.

4.11. Windows Defender for Endpoints (ATP)

Windows Defender for Endpoints is heavily kernel-based, rather than user-based, which allows for great detection capabilities. The beauty of MDATP lies in the fact that most of the detection capability lies in Windows itself, albeit not utilized unless the machine is onboarded. For these tests, the EDR was set to block mode to prevent instead of merely detecting. Its telemetry sources include kernel callbacks utilized by the WdFilter.sys mini-filter driver. As previously mentioned, callbacks are set to "intercept" activities once a condition is met, e.g., when module is loaded. As an example of those, consider:

- PsSetCreateProcessNotifyRoutine(Ex)-Process creation events.
- PsSetCreateThreadNotifyRoutine-Thread creation events.
- PsSetLoadImageNotifyRoutine-Image(DLL/Driver) load events.
- CmRegisterCallback(Ex)-Registry operations.
- ObRegisterCallbacks-Handle operations(Ex: process access events).
- FltRegisterFilter-I/O operations(Ex: file system events).

They also include a kernel-level ETW provider rather than user-mode hooks. This comes as a solution to detecting malicious API usage since hooking the SSDT (System Service Dispatch Table) is not allowed, thanks to Kernel Patch Protection (KPP) PatchGuard (PG). Before moving on, we should note a different approach taken by Kaspersky: to hook the kernel, it made use of its own hypervisor.

Since Windows 10 RS3, the NT kernel is instrumented using EtwTi functions for various APIs commonly abused for process injection, credential dumping, etc., and the telemetry available via a secure ETW channel (https://blog.redbluepurple.io/windows-security-research/kernel-tracing-injection-detection accessed on 8 July 2021). Thus, MDATP heavily relies on EtwTi, in some cases even solely, for telemetry.

As an example of the ETWTi sensor, consider the alert below Figure 26. It is an alert produced by running our EXE payload on a host that ATP is in passive mode. Note that, although our payload uses direct system calls, our injection is detected.

므 dc1	Ri	sk level 🚥 High … 🤉 🕺 dministrator		A process wa	as injected with potentially malicious
LERT STORY			Collapse all	Medium	Resolved
				😽 See in timeline	😻 Link to another incident 🛛 😣 Assign to me 🛛 …
	- ©	[5940] iexplore.exe	~	Detection source	EDR
	File m	zoom.exe ···	~ ~	Detection technology	Behavioral, Memory
		A process was injected with potentially malicious code Medium Resolved Detect	ed	Detection status	Detected
				Category	DefenseEvasion
^	©	(3076) zoom.exe ···	~	Techniques	T1055: Process Injection T1055.001: Dynamic-link Library Injection T1055.002: Portable Executable Injection
		(6116) WerFault.exe	\sim		T1055.003: Thread Execution Hijacking T1055.004: Asynchronous Procedure Call

Figure 26. Example of ATP catching the APC Early-Bird injection, although direct syscalls were used.

Due to the fact that the callbacks operate at the kernel level (Ring 0), an attacker needs to have high integrity level code execution in a machine to blind them or render them useless successfully. An attacker may choose any one of the following three techniques to achieve this:

- Zero out the address of the callback routine from the kernel callback array that stores all the addresses.
- Unregister the callback routine registered by WdFilter.sys.
- Patch the callback routine of WdFilter.sys with a RET(0xc3) instruction or hook it.

Due to the nature of the ETWTi Sensor telemetry, it is not possible to blind the sources from a medium-IL context and needs admin/a high-IL context. Once this is achieved, an attacker may employ any one of the following methods:

- Patch a specific EtwTi function by inserting a RET/0xC3 instruction at the beginning
 of the function so that it simply returns without executing further. Not KPP-safe, but
 an attacker may avoid BSOD-ing the target by simply restoring the original state of
 the function as soon as their objective is accomplished. In theory, Patch Guard may
 trigger at any random time, but, in practice, there is an extremely low chance that PG
 will trigger exactly during this extremely short interval.
- Corrupt the EtwTi handle.
- Disable the EtwTi provider.

4.11.1. Enabled Settings

We enabled all the basic features, including the tamper protection, the block mode option, and auto investigation. Most are handled in the background, and the admins are able to configure connection to intune, which was out of scope. We also enabled file and memory content analysis using the cloud that will upload suspicious files and check them.

4.11.2. CPL-EXE-HTA

Most of these vectors were detected as soon as they touched the disk or were executed. Find the relevant alerts in Figure 27.

'Covent' malware was prevented	Informational	Resolved	Not set	Remediated	Malware
'Wacapew' malware was detected	Informational	Resolved	Not set	Remediated	Malware
Low-reputation arbitrary code executed by signed executab	Low	Resolved	Not set	Remediated	Execution
Suspicious use of Control Panel item	Low	Resolved	Not set	Remediated	Defense evasio
'CobaltStrike' hacktool was prevented	Low	Resolved	Not set	Remediated	Malware

Figure 27. Alerts produced by ATP in total.

Note that, for the .cpl file, despite the fact that the EDR detected it, it was executed with a fully functional beacon session. See Figure 28.

	update.cpl				\sim
	${\mathscr G}$ Low-reputation arbitrary code executed by signed executable	Low •	Resolved	• Detect	ed ···
	Wacapew' malware was detected Inform	mational 🖕	Resolved	• Detect	ed ···
^	[2356] control.exe "C\Users\sneak1\Desktop\update.cpl",				\sim
	[5032] rundll32.exe Shell32.dll,Control_RunDLL "C:\Users\sneak1\Desktop\update.cpl",				\sim
		Low •	Resolved	• Detect	ed ···
	[1344] rundli32.exe "C:\WINDOWS\SysWOW64\sheli32.dll",#44 "C:\Users\sneak1\Deskt	op\update.cpl	τ,		\sim
	Image load				
	update.cpl				\sim
	Low-reputation arbitrary code executed by signed execut	Low 🖕	Resolved	• Detect	ed ···
	Network connect				
	(**) Outbound connection from 172.16.61.238:49792 to 136.244.103.158:443				\sim

Figure 28. Details about the alerts produced from ATP.

Find below the relevant auto-investigation started for this ATP incident, including all the alerts produced. Note that, until successful remediation and full verdict, the investigation may take a lot of time. See Figure 29.

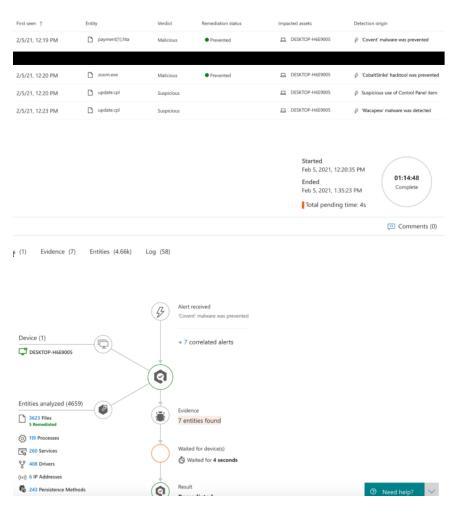


Figure 29. Auto investigation by ATP.

4.11.3. DLL

The DLL side-loading attack was successful as the EDR produced no alerts nor any suspicious timeline events. Figure 30 illustrates the produced telemetry. Notice the connection to our malicious domain and the uninterrupted loading of our module.

Feb 5, 2021, 12:21:10.994 PM	((0))	Teams.exe established connection with 136.244.103.158:443 (a-banking.com)
Feb 5, 2021, 12:21:10.448 PM	°o	teams.exe loaded module ffmpeg.dll
Feb 5, 2021, 12:21:10.235 PM	°o	teams.exe loaded module USP10.dll
Feb 5, 2021, 12:21:10.214 PM	°o	teams.exe loaded module hid.dll
Feb 5, 2021, 12:21:10.200 PM	°o	teams.exe loaded module Teams.exe
Feb 5, 2021, 12:21:10.190 PM	ŝ	explorer.exe created process Teams.exe

Figure 30. Timeline events for DLL sideloading by ATP.

4.12. Aggregated Results

Table 1 illustrates an aggregated overview of our findings. Evidently, from the 20 attacks that were launched, more than half of them were successful. It is rather alarming that none of the EDRs managed to detect all of the attacks. More precisely, 10 attacks were completely successful, as they were completed successfully, and no alert was issued; 3 attacks were successful, yet they issued a low significance alert; 1 attack was not successful, yet it did not issue an alert; and 6 attacks were detected and correctly reported by the EDRs.

Table 1. Aggregated results of the attacks for each EDR. Notation: ✓: Successful attack, •: Successful attack, raised minor alert, *: Successful attack, alert was raised o:Unsuccessful attack, no alert raised, X: failed attack, alerts were raised.

EDR	CPL	HTA	EXE	DLL
Carbon Black	•	X	1	1
CrowdStrike Falcon	1	1	•	1
ESET PROTECT Enterprise	X	X	1	1
F-Secure Elements Endpoint Detection and Response	1	1	1	1
Kaspersky Endpoint Detection and Response	X	X	×	1
McAfee Endpoint Protection	X	X	1	1
Sentinel One	1	1	1	X
Sophos Intercept X with EDR	X	X	1	-
Symantec Endpoint Protection	1	X	1	1
Trend micro Apex One	✓	0	✓	1
Windows Defender for Endpoints	*	×	×	1

5. Tampering with Telemetry Providers

Apart from finding 'blind spots' for each EDR, there is also the choice of 'blinding' them by tampering with their telemetry providers in various ways. Unhooking user-mode hooks and utilizing syscalls to evade detection is the tip of the iceberg [18]. The heart of most EDRs lies in the kernel itself as they utilize mini-filter drivers to control file system operations and callbacks in general to intercept activities, such as process creation and loading of modules. As attackers, once high integrity is achieved, one may effectively attack the EDRs in various ways, including patching the ETWTi functions of Defender for Endpoints and removing callbacks of the Sophos Intercept X to execute hacking tools and remain uninterrupted. Note that our goal during the following POCs was not to raise any alert in the EDR consoles, something that was successfully achieved.

5.1. Attacking Defender for Endpoints

In what follows, we present two attacks, both executed manually using WinDBG. To circumvent the Patch Guard protection mechanism, we performed all actions quickly to avoid introducing *noise* that could trigger the EDR. Note that the EDR was in passive mode for this test since we are only interested in silencing the produced alerts.

5.1.1. Manually Patching Callbacks to Load Unsigned Drivers

In this case, our process will be manually patching some of the contents of the PspLoadImageNotifyRoutine global array, which stores the addresses of all the registered callback routines for image loading. By patching the callback called SecPsLoadImageNotify, which is registered with the mssecflt.sys driver, we are essentially blinding the EDR as far as loading of drivers is concerned.

It is important to note here how the EDR detects whether the Driver Signature Enforcement (DSE) is disabled. Strangely, the alert about a possibly disabled DSE is triggered once an unsigned driver is loaded. Therefore, the ATP assumes that, since an unsigned driver has been loaded, the DSE was disabled. See Figure 31.

~ 🛱	[4] r	ntoskrnl.exe		\sim
Ir	mage	load		
	D	TelemetrySourcererDriver.sys		\sim
		Suspicious file dropped	Medium 💿 New 🅤 Detected	
	\$	ntoskrnl.exe loaded the driver TelemetrySourcererDriver.sys		\sim
		${\mathscr G}$ Driver Signature Enforcement (DSE) was removed	High • New • Detected	



Then, after the callback is patched, we will zero-out the g_CiOptions global variable whose default value is 0x6, indicating that DSE is on. Then, we load our driver using the OSR driver loader utility. Afterwards, we reset the g_CiOptions variable and the patched callback to avoid a possible bug check by Patch Guard and, thus, our system crashing. See Figure 32.

5.1.2. Manually Patching an ETWTi Function to Dump LSASS without Alerts

In this POC, we manually patch the EtwTiLogReadWriteVm function, see Figure 33, which is responsible for the telemetry of the NtReadVirtualMemory syscall, which is called from MiniDumpWriteDump which is used by many Local Security Authority Subsystem Service (LSASS) dumping tools. We are using the Outflank-Dumpert tool [19] to dump the LSASS memory that uses direct syscalls, which may evade most common EDRs but not ATP; see Figure 34.

Find below the procedure we followed to achieve an 'undercover' LSASS dump. Note how we convert the virtual address to the physical address to execute our patch successfully. This is because this is a read-only page we want to write at, and any forced attempt to write there will result in a *blue screen of death*. However, we may write on the physical address without any trouble. Notably, while timeline events will most likely be produced, no alert will be triggered that will make SOCs investigate it further.

Command - Local kernel - WinDbg:10.0.19041.685 AMD64	
<pre>1kd> dps nt!PspLoadImageNotifyRoutine</pre>	Global array that stores
fffff803 3d8fd020 ffffb384 4a286f9f	addresses of image load
fffff803`3d8fd028 ffffb384`4a3f343f	callback routines
fffff803 3d8fd030 ffffb384 4a9ea6ef	
fffff803`3d8fd038 00000000`0000000	
fffff803`3d8fd040 0000000`0000000	
fffff803`3d8fd048 00000000`0000000	
fffff803`3d8fd050 0000000`0000000	
fffff803`3d8fd058 0000000`0000000	
fffff803`3d8fd060 00000000`0000000	
fffff803`3d8fd068 0000000`0000000	
fffff803`3d8fd070 0000000`0000000	
fffff803`3d8fd078 0000000`0000000	
fffff803`3d8fd080 00000000`0000000	
fffff803`3d8fd088 0000000`0000000	
fffff803`3d8fd090 0000000`0000000	
fffff <u>803`3d8fd098_0000000`0000000</u>	
1kd> dps (ffffb384`4a3f343f & fffffff	
	mssecfit!SecPsLoadImageNotif
1kd> eq fffff803 3d8fd028 0x0	
<pre>lkd> dps nt!PspLoadImageNotifyRoutine</pre>	
fffff803`3d8fd020 ffffb384`4a286f9f	image(driver/DLL) load events
fffff803`3d8fd028 0000000`0000000	Deleted callback
fffff803 3d8fd030 ffffb384 4a9ea6ef	routine address
fffff803`3d8fd038 0000000`0000000	from array to disable image
fffff803`3d8fd040 0000000`0000000 fffff803`3d8fd048 0000000`0000000	load telemetry
fffff803`3d8fd048 00000000`0000000 fffff803`3d8fd050 00000000`00000000	load telementy
fffff803 3d8fd058 0000000 00000000	
fffff803`3d8fd060 0000000`00000000	
fffff803 3d8fd068 0000000 00000000	
fffff803 3d8fd070 0000000 00000000	
fffff803 3d8fd078 0000000 00000000	
fffff803 3d8fd078 0000000 00000000	
fffff803`3d8fd088 0000000`0000000	
fffff803`3d8fd090 0000000`00000000	
fffff803`3d8fd098 0000000`0000000	
1kd>	

Figure 32. Deleting the callback necessary.

Copyright (c) Microsoft Corporation. All rights reserved.

	Connected to Windows 10 17763 x64 t	target	at (Sat Feb	27 17:35:19.90	02 2021 (UTC -	8:00)), ptr64	TRUE		
	Symbol search path is: srv*								
1	Executable search path is:	Executable search path is:							
1	Windows 10 Kernel Version 17763 MP	(2 pro	cs) Free x64	l					
	Product: LanManNt, suite: Terminals	Server	SingleUserTS	5					
1	Built by: 17763.1.amd64fre.rs5 rele	ease.18	0914-1434						
	Machine Name:								
	Kernel base = 0xfffff807`470bd000 H	PsLoade	dModuleList	= 0xfffff807`4	474d36b0				
	Debug session time: Sat Feb 27 17:3	35:28.1	40 2021 (UTC	2 - 8:00)					
	System Uptime: 0 days 0:03:21.748								
	1kd> u nt!EtwTiLogReadWriteVm								
- b	nt!EtwTiLogReadWriteVm:								
		mov	gword ptr	rsp+20h],rbx					
	fffff807`47774ee5 894c2408 r	mov	dword ptr						
		push	rbp	,					
		oush	rsi						
		push	rdi						
		push	r14						
		oush	r15						
		lea	rbp,[rsp-60)hl					
	1kd> !pte fffff807`47774ee0								
	·		VA fffff80	747774ee0					
	PXE at FFFFF178BC5E2F80 PPE at I	FFFFF17	8BC5F00E8	PDE at FFFFF.	178BE01D1D8	PTE at FFFFF1	7C03A3BBA0		
	contains 0000000000008063 contains	s 00000	00000009063	contains 0000	0000000C1A063	contains 0100	000002995121		
h	pfn c08DAKWEV pfn c09		DAKWEV		DAKWEV		-GAKREV		
ľ		1.0				-			
	1kd> ? 2995 * 0x1000 + ee0 Calcu	ulation c	of the physical	address					
]	Evaluate expression: 43605728 = 000	000000	02995ee0						
	1kd> db fffff807`47774ee0 L1								
	fffff807`47774ee0 48				Н				
	1kd> !eb 00000000`02995ee0 0xc3	tching th	ne function usi	ing PET					
	Ikd> u nt!EtwTiLogReadwritevm '	terning ti	le function us	Ing INC I					
	nt!EtwTiLogReadWriteVm:								
		ret							
	fffff807`47774ee1 895c2420 r	mov	dword ptr [rsp+20h],ebx					
	fffff807`47774ee5 894c2408 r	mov	dword ptr	rsp+8],ecx					
	fffff807`47774ee9 55 g	push	rbp						
	fffff807`47774eea 56 g	push	rsi						
	fffff807`47774eeb 57	push	rdi						
		push	r14						
	fffff807`47774eee 4157 p	push	r15						
	1kd> !eb 00000000`02995ee0 0x48 re	patchin	g after the dui	mp of LSASS befo	ore PatchGuard i	S			
	1kd> u nt!EtwTiLogReadWriteVm tr	iggered.							
1	nt!EtwTiLogReadWriteVm:	00							
	fffff807`47774ee0 48895c2420 r	mov	qword ptr [rsp+20h],rbx					
	fffff807`47774ee5 894c2408 r	mov	dword ptr	rsp+8],ecx					
	fffff807`47774ee9 55	push	rbp						
	fffff807`47774eea 56	push	rsi						
	fffff807`47774eeb 57	push	rdi						
	fffff807`47774eec 4156	push	r14						
	fffff807`47774eee 4157	push	r15						
	fffff807`47774ef0 488d6c24a0	lea	rbp,[rsp-60)h]					
1									

Figure 33. Patching the ETWTi function necessary.



Figure 34. Sample Alert caused by Dumpert.

5.2. Attacking Sophos Intercept X

For this EDR, our approach is quite different. We utilize a legitimate and signed driver that is vulnerable, and, by exploiting it, we may access the kernel and load a custom unsigned driver. The tools we will be using are going to be TelemetrySourcerer (https://github.com/jthuraisamy/TelemetrySourcerer accessed on 8 July 2021) that will provide us with the unsigned driver that will actually suppress the callbacks for us, and we will communicate with it through an application that will provide us with a GUI, as well as gdrv-loader (https://github.com/alxbrn/gdrv-loader accessed on 8 July 2021) that will exploit the vulnerable driver of Gigabyte and load our driver. Beyond Sophos Intercept X, TelemetrySourcerer can be used in other EDR referred in this work, but, for the sake of simplicity and clarity, we use it only for this EDR use case here.Note that the EDR was in block mode for these tests, but we managed to bypass it and completed our task without raising any alerts; see Figures 35 and 36.

🔰 Administrator: Windows PowerShell	-	×
lindows PowerShell opyright (C) Microsoft Corporation. All rights reserved.		^
<pre>S C:\Windows\system32> S C:\Windows\system32> cd C:/Users/sophos S C:\Users\sophos> cd Desktop S C:\Users\sophos> cd Desktop S C:\Users\sophos> cd Desktop I!g_CiOptions at 0xFFFF8032E4C3D18. uccessfully disabled DSE. original g_CiOptions value: 0x6. arget driver loaded successfully. uccessfully re-enabled DSE. S C:\Users\sophos\sophos> comparison </pre>		

Figure 35. Loading an unsigned driver via gdrv-loader.

Remensione Calibacks User-mode Hooks ETW Trace Sessions About						
Refresh Results	Suppress Callback Revert Callback Tip: No results? Revert Callback	cks. un elevated to load the driver.				
Collection Type	Callback Type	Module	Is Suppressed?	Is Notable?	^	
Image Load	PsSetLoadImageNotifyRoutine	SophosED.sys + 0xba920	Yes	Yes		
Image Load	PsSetLoadImageNotifyRoutine	hmpalert.sys + 0x45450	No	Yes		
Image Load	PsSetLoadImageNotifyRoutine	savonaccess.sys + 0x1e390	No	Yes		
Thread Creation	PsSetCreateThreadNotifyRoutine	SophosED.sys + 0xba570				
Thread Creation	PsSetCreateThreadNotifyRoutine	hmpalert.sys + 0x66690	No	Yes		
Thread Creation	PsSetCreateThreadNotifyRoutine	savonaccess.sys + 0xe3b0	No	Yes		
Registry	CmRegisterCallbackEx	hmpalert.sys + 0x3c380	No	Yes		
Registry	CmRegisterCallbackEx	SophosED.sys + 0xd7850	No	Yes		
Registry	CmRegisterCallbackEx	hmpalert.sys + 0хбае30	No	Yes		
Registry	CmRegisterCallbackEx	SophosED.sys + 0xd5300	No	Yes		
Registry	CmRegisterCallbackEx	savonaccess.sys + 0x1f280	No	Yes		
Registry	CmRegisterCallbackEx	SophosED.sys + 0xd4490	No	Yes		
Object Handle	PsProcessType (pre)	hmpalert.sys + 0x65670				
Object Handle	PsProcessType (pre)	SophosED.sys + 0xa7950				
Object Handle	PsThreadType (pre)	SophosED.sys + 0xa7ba0	Yes	Yes		
File System	IRP_MJ_CREATE_NAMED_PIPE (pre)	SophosED.sys + 0xa37f0	No	Yes		
File System	IRP_MJ_CREATE_NAMED_PIPE (post)	SophosED.sys + 0xa38b0	No	Yes		
File System	IRP_MJ_CLOSE (pre)	SophosED.sys + 0xa3570				
File System	IRP_MJ_CLOSE (post)	SophosED.sys + 0xa3870				
File System	IRP_MJ_WRITE (pre)	SophosED.sys + 0xa35f0				
File System	IRP_MJ_QUERY_INFORMATION (pre)	SophosED.sys + 0xa3630			~	

Kernel-mode Callbacks User-mode Hooks | ETW Trace Sessions | About |

Figure 36. Deleting Sophos' callbacks via Telemetry Sourcerer's UI.

Once we suppress all the callbacks by the sophosed.sys driver, the EDR cannot monitor, among others, process creations and filesystem activities. Therefore, one may easily execute arbitrary code on the tools without the EDR identifying them, e.g., one may launch Mimikatz and remain uninterrupted, clearly showing the EDR's inability to 'see' it; see Figure 37.

Object Handle PsProcestType (prc) Object Handle PsThreadType (prc) File System IRP_MJ_CREATE_NAMED_PIPE (prc) File System IRP_MJ_CREATE_NAMED_PIPE (post) File System IRP_MJ_CLOSE (prc) File System IRP_MJ_CLOSE (post) File System IRP_MJ_QUERY_INFORMATION (prc)	So ## \ / ## So '## v ##' So '#####' Somimikatz # _ So So So So So	> http://blog.gentilkiwi.com/mimikatz Vincent LE TOUX (vincent.letoux@gmail.com) > http://pingcastle.com / http://mysmartlogon.com ***/
---	--	---

Figure 37. Running mimikatz without interruption.

Nevertheless, the user-mode hooks are still in place. Therefore, tools, like Shellycoat of AQUARMOURY and the Unhook-BOF (https://github.com/rsmudge/unhook-bof last accessed: 8 July 2021), for Cobalt Strike may remove them for a specific process or the beacon's current process; see Figure 38.

Module	Function Name	Ordinal	Virtual Address	^	PS C:\Users\sophos\Desktop> .\hook.exe
C:\Windows\SYSTEM32\ntdll.dll	NtAllocateVirtualMemory	214	0x00007FFCEE23FAB0		Potentially hooked: NtAllocateVirtualMemory : 00007FFCEE23FA80 Potentially hooked: NtAlpcConnectPort : 00007FFCEE240680
C:\Windows\SYSTEM32\ntdll.dll	NtAlpcConnectPort	218	0x00007FFCEE240680		Potentially hooked: NtFreeVirtualMemory : 00007FFCEE23FB70
C:\Windows\SYSTEM32\ntdll.dll	NtFreeVirtualMemory	353	0x00007FFCEE23FB70		Potentially hooked: NtGetTickCount : 00007FFCEE2862F0
C:\Windows\SYSTEM32\ntdll.dll	NtMapViewOfSection	398	0x00007FFCEE23FCB0		Potentially hooked: NtMapViewOfSection : 00007FFCEE23FCB0
C:\Windows\SYSTEM32\ntdll.dll	NtProtectVirtualMemory	449	0x00007FFCEE2401B0		Potentially hooked: NtProtectVirtualMemory : 00007FFCEE2401B0
C:\Windows\SYSTEM32\ntdll.dll	NtQueueApcThread	509	0x00007FFCEE240050		Potentially hooked: NtQuerySystemTime : 00007FFCEE2402F0
C:\Windows\SYSTEM32\ntdll.dll	NtReadVirtualMemory	517	0x00007FFCEE23FF90		Potentially hooked: NtQueueApcThread : 00007FFCEE240050
C:\Windows\SYSTEM32\ntdll.dll	NtSetContextThread	560	0x00007FFCEE242820		Potentially hooked: NtReadVirtualMemory : 00007FFCEE23FF90 Potentially hooked: NtSetContextThread : 00007FFCEE242820
C:\Windows\SYSTEM32\ntdll.dll	NtUnmapViewOfSection	636	0x00007FFCEE23FCF0		Potentially hooked: NtUnmapViewOfSection : 00007FFCEE242820 Potentially hooked: NtUnmapViewOfSection : 00007FFCEE23FCF0
C:\Windows\SYSTEM32\ntdll.dll	NtWriteVirtualMemory	654	0x00007FFCEE23FEF0		Potentially hooked: NtWriteVirtualMemory : 00007FFCEE23FEF0
C:\Windows\SYSTEM32\ntdll.dll	RtlinstallEunctionTableCallback	1136	0x00007EECEE20EDB0		Potentially hooked: NtdllDefWindowProc A : 00007FFCEE23F480
C:\Windows\SYSTEM32\ntdll.dll	ZwAllocateVirtualMemory	1740	0x00007FFCEE23FAB0		Potentially hooked: NtdllDefWindowProc_W : 00007FFCEE23F490
C:\Windows\SYSTEM32\ntdll.dll	ZwAlpcConnectPort	1744	0x00007FFCEE240680		Potentially hooked: NtdllDialogWndProc_A : 00007FFCEE23F540
C:\Windows\SYSTEM32\ntdll.dll	ZwFreeVirtualMemory	1879	0x00007FFCEE23FB70		Potentially hooked: NtdllDialogWndProc_W : 00007FFCEE23F550
C:\Windows\SYSTEM32\ntdll.dll	ZwMapViewOfSection	1923	0x00007EECEE23ECB0		Potentially hooked: ZwAllocateVirtualMemory : 00007FFCEE23FAB0
C:\Windows\SYSTEM32\ntdll.dll	ZwProtectVirtualMemory	1974	0x00007FFCEE2401B0		Potentially hooked: ZwAlpcConnectPort : 00007FFCEE240680 Potentially hooked: ZwFreeVirtualMemory : 00007FFCEE23FB70
C:\Windows\SYSTEM32\ntdll.dll	ZwQueueApcThread	2034	0x00007FFCEE240050		Potentially hooked: ZwPreeVIPCdathemory : 0000/FFCEE23FB/0 Potentially hooked: ZwMapViewOfSection : 00007FFCEE23FCB0
C:\Windows\SYSTEM32\ntdll.dll	ZwReadVirtualMemory	2042	0x00007EECEE23EE90		Potentially hooked: ZwProtectVirtualMemory : 00007FFCEE240180
C:\Windows\SYSTEM32\ntdll.dll	ZwSetContextThread	2085	0x00007EECEE242820		Potentially hooked: ZwQuerySystemTime : 00007FFCEE2402F0
C:\Windows\SYSTEM32\ntdll.dll	ZwUnmapViewOfSection	2161	0x00007FFCEE23FCF0		Potentially hooked: ZwQueueApcThread : 00007FFCEE240050
C:\Windows\SYSTEM32\ntdll.dll	ZwWriteVirtualMemory	2179	0x00007FFCEE23FEF0		Potentially hooked: ZwReadVirtualMemory : 00007FFCEE23FF90
Critinidona (artaniae (internation	zimiterintasimentory	2002	CAUCOUNT CEELSTER O	Ŧ	Potentially hooked: ZwSetContextThread : 00007FFCEE242820
					Potentially hooked: ZwUnmapViewOfSection : 00007FFCEE23FCF0
Ready					Potentially hooked: ZwWriteVirtualMemory : 00007FFCEE23FEF0

Figure 38. Sophos's usermode API hooks.

6. Conclusions

Throughout this work, we went through a series of attack vectors used by advanced threat actors to infiltrate organizations. Using them, we evaluated state-of-the-art EDR solutions to assess their reactions, as well as the produced telemetry. In this context, we provided an overview for each EDR and the measures used to detect and respond to an incident. Quite alarmingly, we illustrate that no EDR can efficiently detect and prevent the four attack vectors we deployed. In fact, the DLL sideloading attack is the most successful attack as most EDRs fail to detect, let alone block, it. Moreover, we show that one may efficiently blind the EDRs by attacking their core, which lies within their drivers at the kernel level. In future work, we plan to assess positive, false negative, and false positive results produced by different EDRs to measure the noise that blue teams face in real-world scenarios. Moreover, the response time of EDRs will be measured as some EDRs may report attacks with huge delays, even if they have mitigated them. These aspects may significantly impact the work of blue teams and have not received the needed coverage in the literature.

Beyond Kaspersky's hooking solution, vendors may opt for other approaches (https://github.com/rajiv2790/FalconEye accessed on 8 July 2021) with possible stability issues. However, most vendors prefer to use cloud sandboxes for analysis as this prevents computational overhead. It should be noted that attackers may use signed drivers and hypervisors, e.g., Kaspersky's, to launch their attacks and hook the kernel without issues in rootkits.

Unfortunately, no solution can provide complete security for an organization. Despite the significant advances in cybersecurity, an organization needs to deploy a wide array of tools to remain secure and not solely depend on one solution. Moreover, manual assessment of security logs and a holistic overview of the events are needed to prevent cyber attacks, especially APTs. Due to the nature of the latter, it is essential to stress the human factor [20–22], which in many cases is the weakest link in the security chain and is usually exploited to get initial access to an organization. Organizations must invest more in their blue teams so that they do not depend on the outputs of a single tool and learn to respond to beyond a limited set of specific threats. This will boost their capacity and raise the bar enough to prevent many threat actors from penetrating their systems. Moreover, by increasing their investments on user awareness campaigns and training regarding the modus operandi of threat actors, the organization's overall security will

significantly increase. Finally, the introduction of machine learning and AI in security is expected to improve the balance in favor of the blue teams in mitigating cyber attacks as significant steps have already been made by researchers. Advanced pattern recognition and correlation algorithms are finding their way in security solutions, and EDRs, in particular, detecting or even preventing many cyber attacks in their early stages, decreasing their potential impact.

The tighter integration of machine learning and artificial intelligence in current EDRs must be accompanied by the use of explainability and interpretable frameworks. The latter may enable both researchers and practitioners to understand the reasons behind false positives and facilitate in reducing them. Moreover, the potential use of this information as digital evidence with a proper argumentation in a court of law will lead more researchers to devote more efforts in this aspect in the near future. Finally, the efficient collection of malicious artefacts is a challenge as, beyond the veracity of the data that have to be processed, their volume and velocity imply further constraints for the monitoring mechanisms. The security mechanisms not only have to be applied in a timely manner, but they also have to be made in a seamless way so that they do not hinder the running applications and services. Therefore, researchers have to find better sampling and feature extraction methods to equip EDRs to allow them to collect the necessary input without hindering the availability and operations of the monitored systems.

Author Contributions: Conceptualization, G.K. and C.P.; methodology, G.K. and C.P.; software, G.K.; validation, G.K. and C.P.; investigation, G.K. and C.P.; data curation, G.K. and C.P.; writing—original draft preparation, G.K. and C.P.; writing—review and editing, G.K. and C.P.; visualization, G.K. and C.P.; supervision, C.P.; project administration, C.P.; funding acquisition, C.P. All authors have read and agreed to the published version of the manuscript.

Funding: This work was supported by the European Commission under the Horizon 2020 Programme (H2020), as part of the projects CyberSec4Europe (https://www.cybersec4europe.eu accessed on 8 July 2021) (Grant Agreement no. 830929) and *LOCARD* (https://locard.eu accessed on 8 July 2021) (Grant Agreement no. 832735). The content of this article does not reflect the official opinion of the European Union. Responsibility for the information and views expressed therein lies entirely with the authors.

Acknowledgments: G. Karantzas dedicates this work in loving memory of Vasilis Alivizatos (1938–2021).

Conflicts of Interest: The authors declare no conflict of interest.

Appendix A. Cobalt Strike Malleable C2 Profile

Listing A1. Cobalt Strike malleable C2 profile.

```
https-certificate {
set keystore "a-banking.com.store";
set password "REDACTED";
7
set sleeptime "2100";
             "10";
set jitter
              "242";
set maxdns
set useragent "Mozilla/5.0 (compatible; MSIE 9.0; Windows NT 6.1; WOW64; Trident/6.0)";
set dns_idle "8.8.4.4";
http-get {
set uri "/search/";
client {
header "Host" "www.a-banking.com";
header "Accept" "text/html,application/xhtml+xml,application/xml;q=0.9,*/*;q=0.8";
header "Cookie" "DUP=Q=sSVBQt0Pvz67FQGH0SGQUVE&Q=821357393&A=6&CV";
metadata {
base64url;
parameter "q";
```

```
}
parameter "go" "Search";
parameter "qs" "bs";
parameter "form" "QBRE";
}
server {
header "Cache-Control" "private, max-age=0";
header "Content-Type" "text/html; charset=utf-8";
header "Vary" "Accept-Encoding";
header "Server" "Microsoft-IIS/8.5";
header "Connection" "close";
output {
netbios;
prepend "<!DOCTYPE html><html lang=\"en\" xml:lang=\"en\" xmlns=\"http://www.w3.org/1999/xhtml\"
live.com/Web
//"><script type=\"text/javascript\">//<![CDATA[si_ST=new Date;//]]></script><head><!--pc--><title>Bing</title><meta
 \leftrightarrow content=\"text/html; charset=utf-8\" http-equiv=\"content-type\" /><link
         href=\"/search?format=rss&q=canary&go=Search&qs=bs&form=QBRE\" rel=\"alternate\" title=\"XML\"
         type=\"text/xml\" /><link href=\"/search?format=rss&amp;q=canary&amp;go=Search&amp;qs=bs&amp;form=QBRE\"</pre>
 \hookrightarrow
         rel=\"alternate\" title=\"RSS\" type=\"application/rss+xml\" /><link href=\"/sa/simg/bing_p_rr_teal_min.ico\"
         rel=\"shortcut icon\" /><script type=\"text/javascript\">//<![CDATA[";</pre>
append "G={ST:(si_ST?si_ST:new Date),Mkt:\"en-US\",RTL:false,Ver:\"53\",IG:\"RcAjyxgJIzSo1gxEx21Lx5FGE36hjuXg\",
EventID:\"fhqcX9i5ngaxZ5XsJ2Kgey7PKIR5114k\",MN:\"SERP\",V:\"web\",P:\"SERP\",DA:\"CO4\",
SUIH:\"meYGIBcAfjKoojaWfPRGvi\", gpUrl:\"/fd/ls/GLinkPing.aspx?\"
}; _G.lsUrl=\"/fd/ls/l?IG=\"+_G.IG ;curUrl=\"http://www.
bing.com/search\";function si_T(a){ if(document.images){_G.GPImg=new
 → type=\"text/css\">.sw_ddbk:after,.sw_ddw:after,.sw_ddgn:after,.sw_poi:after,
.sw_play:after,.sw_playa:after,.sw_playd:after,.sw_playp:after,.sw_st:after,.sw_sth:after,.sw_sth:after,.sw_sth:after,.sw_sth:after,.sw_sth:after,.sw_sth:after,.sw_sth:after,.sw_sth:after,.sw_sth:after,.sw_sth:after,.sw_sth:after,.sw_sth:after,.sw_sth:after,.sw_sth:after,.sw_sth:after,.sw_sth:after,.sw_sth:after,.sw_sth:after,.sw_sth:after,.sw_sth:after,.sw_sth:after,.sw_sth:after,.sw_sth:after,.sw_sth:after,.sw_sth:after,.sw_sth:after,.sw_sth:after,.sw_sth:after,.sw_sth:after,.sw_sth:after,.sw_sth:after,.sw_sth:after,.sw_sth:after,.sw_sth:after,.sw_sth:after,.sw_sth:after,.sw_sth:after,.sw_sth:after,.sw_sth:after,.sw_sth:after,.sw_sth:after,.sw_sth:after,.sw_sth:after,.sw_sth:after,.sw_sth:after,.sw_sth:after,.sw_sth:after,.sw_sth:after,.sw_sth:after,.sw_sth:after,.sw_sth:after,.sw_sth:after,.sw_sth:after,.sw_sth:after,.sw_sth:after,.sw_sth:after,.sw_sth:after,.sw_sth:after,.sw_sth:after,.sw_sth:after,.sw_sth:after,.sw_sth:after,.sw_sth:after,.sw_sth:after,.sw_sth:after,.sw_sth:after,.sw_sth:after,.sw_sth:after,.sw_sth:after,.sw_sth:after,.sw_sth:after,.sw_sth:after,.sw_sth:after,.sw_sth:after,.sw_sth:after,.sw_sth:after,.sw_sth:after,.sw_sth:after,.sw_sth:after,.sw_sth:after,.sw_sth:after,.sw_sth:after,.sw_sth:after,.sw_sth:after,.sw_sth:after,.sw_sth:after,.sw_sth:after,.sw_sth:after,.sw_sth:after,.sw_sth:after,.sw_sth:after,.sw_sth:after,.sw_sth:after,.sw_sth:after,.sw_sth:after,.sw_sth:after,.sw_sth:after,.sw_sth:after,.sw_sth:after,.sw_sth:after,.sw_sth:after,.sw_sth:after,.sw_sth:after,.sw_sth:after,.sw_sth:after,.sw_sth:after,.sw_sth:after,.sw_sth:after,.sw_sth:after,.sw_sth:after,.sw_sth:after,.sw_sth:after,.sw_sth:after,.sw_sth:after,.sw_sth:after,.sw_sth:after,.sw_sth:after,.sw_sth:after,.sw_sth:after,.sw_sth:after,.sw_sth:after,.sw_sth:after,.sw_sth:after,.sw_sth:after,.sw_sth:after,.sw_sth:after,.sw_sth:after,.sw_sth:after,.sw_sth:after,.sw_sth:after,.sw_sth:after,.sw_sth:after,.sw_sth:after,.sw_sth:after,.sw_sth:after,.sw_sth:after,.sw_sth:after,.sw_sth:after,.sw_sth:after,.sw_sth:after,.sw_sth:af
after,.sw_st2:after,.sw_plus:
 \  \  \, \rightarrow \  \  \, \texttt{after,.sw\_tpcg:after,.sw\_tpcw:after,.sw\_tpcbk:after,.sw\_arwh:after,.sb\_pagN:after,.sb\_pagP:after,.sw\_up:after,.sw\_tpcbk:after,.sw\_tpcbk:after,.sw\_tpcbk:after,.sw\_tpcbk:after,.sw\_tpcbk:after,.sw\_tpcbk:after,.sw\_tpcbk:after,.sw\_tpcbk:after,.sw\_tpcbk:after,.sw\_tpcbk:after,.sw\_tpcbk:after,.sw\_tpcbk:after,.sw\_tpcbk:after,.sw\_tpcbk:after,.sw\_tpcbk:after,.sw\_tpcbk:after,.sw\_tpcbk:after,.sw\_tpcbk:after,.sw\_tpcbk:after,.sw\_tpcbk:after,.sw\_tpcbk:after,.sw\_tpcbk:after,.sw\_tpcbk:after,.sw\_tpcbk:after,.sw\_tpcbk:after,.sw\_tpcbk:after,.sw\_tpcbk:after,.sw\_tpcbk:after,.sw\_tpcbk:after,.sw\_tpcbk:after,.sw\_tpcbk:after,.sw\_tpcbk:after,.sw\_tpcbk:after,.sw\_tpcbk:after,.sw\_tpcbk:after,.sw\_tpcbk:after,.sw\_tpcbk:after,.sw\_tpcbk:after,.sw\_tpcbk:after,.sw\_tpcbk:after,.sw\_tpcbk:after,.sw\_tpcbk:after,.sw\_tpcbk:after,.sw\_tpcbk:after,.sw\_tpcbk:after,.sw\_tpcbk:after,.sw\_tpcbk:after,.sw\_tpcbk:after,.sw\_tpcbk:after,.sw\_tpcbk:after,.sw\_tpcbk:after,.sw\_tpcbk:after,.sw\_tpcbk:after,.sw\_tpcbk:after,.sw\_tpcbk:after,.sw\_tpcbk:after,.sw\_tpcbk:after,.sw\_tpcbk:after,.sw\_tpcbk:after,.sw\_tpcbk:after,.sw\_tpcbk:after,.sw\_tpcbk:after,.sw\_tpcbk:after,.sw\_tpcbk:after,.sw\_tpcbk:after,.sw\_tpcbk:after,.sw\_tpcbk:after,.sw\_tpcbk:after,.sw\_tpcbk:after,.sw\_tpcbk:after,.sw\_tpcbk:after,.sw\_tpcbk:after,.sw\_tpcbk:after,.sw\_tpcbk:after,.sw\_tpcbk:after,.sw\_tpcbk:after,.sw\_tpcbk:after,.sw\_tpcbk:after,.sw\_tpcbk:after,.sw\_tpcbk:after,.sw\_tpcbk:after,.sw\_tpcbk:after,.sw\_tpcbk:after,.sw\_tpcbk:after,.sw\_tpcbk:after,.sw\_tpcbk:after,.sw\_tpcbk:after,.sw\_tpcbk:after,.sw\_tpcbk:after,.sw\_tpcbk:after,.sw\_tpcbk:after,.sw\_tpcbk:after,.sw\_tpcbk:after,.sw\_tpcbk:after,.sw\_tpcbk:after,.sw\_tpcbk:after,.sw\_tpcbk:after,.sw\_tpcbk:after,.sw\_tpcbk:after,.sw\_tpcbk:after,.sw\_tpcbk:after,.sw\_tpcbk:after,.sw\_tpcbk:after,.sw\_tpcbk:after,.sw\_tpcbk:after,.sw\_tpcbk:after,.sw\_tpcbk:after,.sw\_tpcbk:after,.sw\_tpcbk:after,.sw\_tpcbk:after,.sw\_tpcbk:after,.sw\_tpcbk:after,.sw\_tpcbk:after,.sw\_tpcbk:after,.sw\_tpcbk:after,.sw\_tpcbk:after,.sw\_tpcbk:after,.sw\_tpcbk:after,.sw\_tpcbk:after,.sw\_tpcbk
.sw_down:after,.b_expandToggle:
after,.sw_calc:after,.sw_fbi:after,";
print;
3
}
7
http-post {
set uri "/Search/";
set verb "GET";
client {
header "Host" "www.a-banking.com";
header "Accept" "text/html,application/xhtml+xml,application/xml;q=0.9,*/*;q=0.8";
header "Cookie" "DUP=Q=H87cos1opc7Klawe6Lc8jR9&K=733873714&A=5&LE";
output {
base64url;
parameter "q";
}
parameter "go" "Search";
parameter "qs" "bs";
id {
base64url;
parameter "form";
}
}
server {
header "Cache-Control" "private, max-age=0";
header "Content-Type" "text/html; charset=utf-8";
header "Vary" "Accept-Encoding";
```

```
header "Server" "Microsoft-IIS/8.5";
header "Connection" "close";
output {
netbios;
prepend "<!DOCTYPE html><html lang=\"en\" xml:lang=\"en\" xmlns=\"</pre>
http://www.w3.org/1999/xhtml\" xmlns:
Web=\"
http://schemas.live.com/Web/\">
<script type=\"text/javascript\">//<![CDATA[si_ST=new Date;//]]></script><head><!--pc--><title>
Bing</title><meta content=\"text/html; charset=utf-8\" http-equiv=\"content-type\" /><link
→ href=\"/search?format=rss&q=canary&
go=Search&qs=bs&form=QBRE\" rel=\"alternate\" title=\"XML\" type=\"text/xml\" /><link</pre>
\rightarrow href=\"/search?format=rss&amp:g=canary&amp:
go=Search&qs=bs&form=QBRE\" rel=\"alternate\" title=\"RSS\" type=\"application/rss+xml\" /><link
\rightarrow href=\"/sa/simg/bing_p_rr_teal_min.ico\"
rel=\"shortcut icon\" /><script type=\"text/javascript\">//<![CDATA[";</pre>
append "G={ST:(si_ST?si_ST:new Date),Mkt:\"en-US\",RTL:false,Ver:\"53\",IG:\"Ekf15rVExpRhlduPXXHkQDisEd1YRD1A\",
   EventID:\"YXSxDqQzK1KnqZVSVLLiQVqtwtRGMVE9\",MN:\"SERP\",V:\"web\",P:\"SERP\",DA:\"CO4\",
\hookrightarrow
SUIH:\"OBJhNcrOC72Z3mr21coFQw\"
,gpUrl:\"/fd/ls/GLinkPing.aspx?\" }; _G.lsUrl=\"
/fd/ls/l?IG=\"+_G.IG ;curUrl=\"http://www.bing.com/search\";function si_T(a){ if(document.images){_G.GPImg=new
→ Image;_G.GPImg.src=_G.gpUrl+\"IG=\"+_G.IG+\"&\"+a;}return true;};//]]></script><style
→ type=\"text/css\">.sw_ddbk:after,.sw_ddw:after,.sw_ddgn:after,.sw_poi:after,.sw_poia:after,.sw_play:after,
.sw_playa:after,.sw_playd:after,.sw_playp:after,.sw_st:after,.sw_sth:after,.sw_ste:after,.sw_st2:after,.sw_plus:after,
.sw_tpcg:after,.sw_tpcw:after,.sw_tpcbk:after,.sw_arwh:after,.sb_pagN:after,.sb_pagP:after,.sw_up:after,
.sw_down:after,.b_expandToggle:after,.sw_calc:after,.sw_fbi:after,";
print;
}
}
}
http-stager {
server {
header "Cache-Control" "private, max-age=0";
header "Content-Type" "text/html; charset=utf-8";
header "Vary" "Accept-Encoding";
header "Server" "Microsoft-IIS/8.5";
header "Connection" "close";
3
}
```

References

- Forum, W.E. Wild Wide Web Consequences of Digital Fragmentation. Available online: https://reports.weforum.org/globalrisks-report-2020/wild-wide-web/ (accessed on 8 July 2021).
- Oltsik, J. 2017: Security Operations Challenges, Priorities, and Strategies. Available online: http://pages.siemplify.co/rs/182-SXA-457/images/ESG-Research-Report.pdf (accessed on 8 July 2021).
- Chuvakin, A. Named: Endpoint Threat Detection & Response. Available online: https://blogs.gartner.com/anton-chuvakin/20 13/07/26/named-endpoint-threat-detection-response/ (accessed on 8 July 2021).
- 4. Campfield, M. The problem with (most) network detection and response. Netw. Secur. 2020, 2020, 6–9. [CrossRef]
- Hassan, W.U.; Bates, A.; Marino, D. Tactical provenance analysis for endpoint detection and response systems. In Proceedings of the 2020 IEEE Symposium on Security and Privacy (SP), San Francisco, CA, USA, 18–21 May 2020; pp. 1172–1189.
- 6. Chen, P.; Desmet, L.; Huygens, C. A study on advanced persistent threats. In *IFIP International Conference on Communications and Multimedia Security*; Springer: Berlin/Heidelberg, Germany, 2014; pp. 63–72.
- 7. Giura, P.; Wang, W. A Context-Based Detection Framework for Advanced Persistent Threats. In Proceedings of the 2012 International Conference on Cyber Security, Alexandria, VA, USA, 14–16 December 2012; pp. 69–74. [CrossRef]
- 8. Sood, A.K.; Enbody, R.J. Targeted Cyberattacks: A Superset of Advanced Persistent Threats. *IEEE Secur. Priv.* 2013, *11*, 54–61. [CrossRef]

- Brogi, G.; Tong, V.V.T. Terminaptor: Highlighting advanced persistent threats through information flow tracking. In Proceedings of the 2016 8th IFIP International Conference on New Technologies, Mobility and Security (NTMS), Larnaca, Cyprus, 21–23 November 2016; pp. 1–5.
- 10. Alshamrani, A.; Myneni, S.; Chowdhary, A.; Huang, D. A survey on advanced persistent threats: Techniques, solutions, challenges, and research opportunities. *IEEE Commun. Surv. Tutorials* **2019**, *21*, 1851–1877. [CrossRef]
- 11. Mansfield-Devine, S. Fileless attacks: Compromising targets without malware. Netw. Secur. 2017, 2017, 7–11. [CrossRef]
- 12. Campbell, C.; Graeber, M.; Goh, P.; Bayne, J. Living Off The Land Binaries and Scripts. Available online: https://lolbas-project.github.io/ (accessed on 8 July 2021).
- 13. Hutchins, E.M.; Cloppert, M.J.; Amin, R.M. Intelligence-driven computer network defense informed by analysis of adversary campaigns and intrusion kill chains. *Lead. Issues Inf. Warf. Secur. Res.* 2011, *1*, 80.
- 14. Strom, B.E.; Applebaum, A.; Miller, D.P.; Nickels, K.C.; Pennington, A.G.; Thomas, C.B. Mitre att&ck: Design and philosophy. *Tech. Rep.* **2018**.
- 15. Symantec Enterprise. Threat Landscape Trends—Q3 2020. Available online: https://symantec-enterprise-blogs.security.com/ blogs/threat-intelligence/threat-landscape-trends-q3-2020 (accessed on 8 July 2021).
- 16. Microsoft. Memory-Mapped Files. Available online: https://docs.microsoft.com/en-us/dotnet/standard/io/memory-mapped-files (accessed on 8 July 2021)
- 17. Osborne, C. Hackers Exploit Windows Error Reporting Service in New Fileless Attack. Available online: https://www.zdnet. com/article/hackers-exploit-windows-error-reporting-service-in-new-fileless-attack/ (accessed on 8 July 2021)
- Apostolopoulos, T.; Katos, V.; Choo, K.K.R.; Patsakis, C. Resurrecting anti-virtualization and anti-debugging: Unhooking your hooks. *Future Gener. Comput. Syst.* 2021, 116, 393–405. [CrossRef]
- 19. de Plaa, C. Red Team Tactics: Combining Direct System Calls and sRDI to bypass AV/EDR. Available online: https://outflank. nl/blog/2019/06/19/red-team-tactics-combining-direct-system-calls-and-srdi-to-bypass-av-edr/ (accessed on 8 July 2021)
- Luo, X.; Brody, R.; Seazzu, A.; Burd, S. Social Engineering: The Neglected Human Factor for Information Security Management. *Inf. Resour. Manag. J. (IRMJ)* 2011, 24, 1–8. [CrossRef]
- 21. Metalidou, E.; Marinagi, C.; Trivellas, P.; Eberhagen, N.; Skourlas, C.; Giannakopoulos, G. The human factor of information security: Unintentional damage perspective. *Procedia-Soc. Behav. Sci.* 2014, 147, 424–428. [CrossRef]
- 22. Ghafir, I.; Saleem, J.; Hammoudeh, M.; Faour, H.; Prenosil, V.; Jaf, S.; Jabbar, S.; Baker, T. Security threats to critical infrastructure: The human factor. *J. Supercomput.* **2018**, *74*, 4986–5002. [CrossRef]