

Article

Optimal Periodic Cooperative Spectrum Sensing Based on Weight Fusion in Cognitive Radio Networks

Xin Liu^{1,2,3,*}, Min Jia^{1,*}, Xuemai Gu^{1,*} and Xuezhi Tan¹

- ¹ Communication Research Center, Harbin Institute of Technology, Harbin 150080, Heilongjiang, China; E-Mail: tanxz1957@hit.edu.cn
- ² College of Astronautics, Nanjing University of Aeronautics and Astronautics, Nanjing 210016, Jiangsu, China
- ³ School of Electrical and Electronic Engineering, Nanyang Technological University, 637553, Singapore
- * Authors to whom correspondence should be addressed; E-Mails: liuxinstar1984@gmail.com (X.L.); jiamin@hit.edu.cn (M.J.); guxuemai@hit.edu.cn (X.G.); Tel.: +65-8335-3881 (X.L.); Tel.: +86-451-8641-3513 (ext. 8123) (M.J.).

Received: 29 January 2013; in revised form: 5 April 2013 / Accepted: 11 April 2013 / Published: 19 April 2013

Abstract: The performance of cooperative spectrum sensing in cognitive radio (CR) networks depends on the sensing mode, the sensing time and the number of cooperative users. In order to improve the sensing performance and reduce the interference to the primary user (PU), a periodic cooperative spectrum sensing model based on weight fusion is proposed in this paper. Moreover, the sensing period, the sensing time and the searching time are optimized, respectively. Firstly the sensing period is optimized to improve the spectrum utilization and reduce the interference, then the joint optimization algorithm of the local sensing time and the number of cooperative users, is proposed to obtain the optimal sensing time for improving the throughput of the cognitive radio user (CRU) during each period, and finally the water-filling principle is applied to optimize the searching time in order to make the CRU find an idle channel within the shortest time. The simulation results show that compared with the previous algorithms, the optimal sensing period can improve the spectrum utilization of the CRU and decrease the interference to the PU significantly, the optimal sensing time can make the CRU achieve the largest throughput, and the optimal searching time can make the CRU find an idle channel with the least time.

Keywords: cognitive radio; energy sensing; cooperative spectrum sensing; sensing period; throughput

1. Introduction

With the rapid increase of communication demands, the spectrum layout based on the static spectrum allocation methodology has caused a shortage of spectrum resources [1]. Measurements by the Federal Communications Commission (FCC) have shown that 70% of the allocated spectrum in the US. has not been well utilized [2]. In order to improve the utilization of the finite spectrum sources, a new intelligent communication system named cognitive radio (CR) is proposed. CR, which is based on software radio, can reuse the radio spectrum that has been allocated to a primary user (PU) but is temporally unused [3]. Therefore, CR technique can improve the spectrum utilization greatly through operating on the idle channel.

Energy sensing which is independent of the prior information about PU, is used by cognitive radio user (CRU) frequently because of its simple and practicable implementation [4]. However, the performance of energy sensing can be degraded in the fading or shadow environment [5]. It has been proven that cooperative spectrum sensing outperforms single-user detection, which combines the detection results of multiple users [6]. In cooperative spectrum sensing, every collaborative CRU senses spectrum independently by energy sensing, and then sends its sensing information to a fusion centre that makes a final decision on the presence of PU through combining all the received sensing information [7].

Light-weight cooperative spectrum sensing based on hard decisions was proposed by Mishra in order to improve the detection probability in the given false alarm probability scenario [8]. By its predominant soft decision nature, an optimal linear operation framework for cooperative spectrum sensing based on weight fusion was proposed by Zhi in order to improve the sensing performance [9]. However, the false alarm probability which is related to the spectrum utilization of CRU was not considered in [8,9].

For improving the detection efficiency, a periodic spectrum detection model was proposed by Wang [10], which might decrease interference to the PU. A sensing-throughput tradeoff model was proposed in [11], which maximized the throughput of CRU by selecting an optimal sensing time. However in this model, CRU had to vacate the occupied channel and search for another idle channel so that its transmission could be continued when the presence of the PU was detected. The first problem studied in [11] was to minimize the search time while guaranteeing enough detection probability for CRU to find at least one idle channel. Once the average searching time was confirmed, the sensing time was then optimized in order to make CRU achieve maximal throughput. In [12], the sensing period was optimized for improving the idle spectrum access of CRU, however, the interference to PU was not considered by the authors. The proposed models of [10–12] were all based on single-user detection, and the cooperative spectrum sensing models based on sensing-throughput tradeoff were proposed in [13–15], which could improve the throughput of CRU on the premise of guaranteeing detection performance. However, the increase of the number of cooperative users.

In this paper, a new cooperative spectrum sensing model based on soft decision is proposed. At the same time, the sensing period, the sensing time, and the searching time are well considered, which are all optimized in order to improve the performance of the CRU observably, including increasing the spectrum utilization, decreasing the interference, improving the throughput and reducing the searching time. The fusion center combines the sensing information from cooperative users with the selected optimal weight factors in order to decrease false alarm probability and improve spectrum utilization. Firstly the sensing period is optimized for improving spectrum access and reducing interference to PU, then both the local sensing time and the number of cooperative users are jointly optimized in order to make CR achieve the maximal throughput during each period, and finally the water-filling principle is adopted to obtain the minimal searching time. The simulation results show that the proposed optimization scheme improves the sensing performance and decreases the interference to PU significantly.

The rest of this paper is organized as follows: Energy sensing model, cooperative sensing model, and primary user occupation model are described in Section 2, respectively, then sensing period, sensing time, and searching time are analyzed and optimized in Section 3, respectively, and the performance of the proposed optimization scheme is evaluated by the simulations in Section 4. Finally, the conclusions are drawn in Section 5.

2. Cooperative Spectrum Sensing

Common notation as summarized in Table 1 is	used throughout this paper.
---------------------------------------------	-----------------------------

Symbol	Denotation	Symbol	Denotation
R(t)	received signal	f_c	sampling frequency
W	bandwidth of the frequency band	Т	observed time
y(t)	sampled received signal	s(t)	PU's signal with variance σ_s^2
u(t)	Gaussian noise with variance σ_u^2	T(y)	statistic of energy sensing
λ	sensing threshold	P_f	false alarm probability
P_d	detection probability	γ	received signal noise
P_m	miss detection probability	T_p	sensing period
T_m	sensing time	T_d	data transmission time
T_f	Searching time	N	number of the CRUs
L	number of available channels	u_j	transition rates from busy to idle
v_j	transition rates from idle to busy	P_{on}^{j}	busy probability of each channel
$P^{j}_{o\!f\!f}$	idle probability of each channel	T_B^{j}	average persistent busy time
$T_I^{\ j}$	average persistent idle time	\overline{P}_{f}	upper limit of false alarm probability
\overline{P}_d	lower limit of detection probability	$T_{\rm loss}$	average loss time of spectrum access

Table 1. Notation.

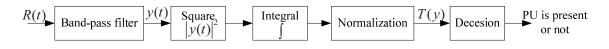
Symbol	Denotation	Symbol	Denotation
Q_f	cooperative false alarm probability	Q_d	cooperative detection probability
Tinf	average interference time	TS_{loss}	sensing overhead
Q_{loss}	total sensing loss probability	$T_{\rm m,max}$	maximum of sensing time
$\eta_{\scriptscriptstyle 1},\eta_{\scriptscriptstyle 2}$	weight factors configured by CR	$\zeta_{\rm use}$	probability of spectrum utilization
$\zeta_{ m inf}$	the probability of interference	w	weight vector
T_r	cooperative overhead time	ξ	time for sending sensing information
T_s	local detection time	T_I	the average interfering time
Ζ	fusion statistic	g_i	channel gain of CRi
C_0 , C_1	transmission rates of CR	R	the average throughput of CR
T_u	sensing time of single channel	$Q^{_{b}}_{_{b}}$	busy probability of channel <i>j</i>

 Table 1. Cont.

2.1. Energy Sensing

Suppose that the centre frequency and bandwidth of the frequency band allocated to PU are f_c and W, respectively, and the received signal is sampled at sampling frequency f_s through the band-pass filter. The energy sensing model is shown in Figure 1, where the received signal R(t) is firstly passed through a band-pass filter with centre frequency f_c and bandwidth W for getting the sampling signal in the frequency band of PU. The output of the filter y(t) is squared and integrated during the observed time T in order to obtain the energy of the received signal, then the energy statistic T(y) is obtained by normalizing the output of the integrator, and finally T(y) is compared with a threshold λ to decide whether PU is present or not.

Figure 1. Energy sensing model.



The spectrum sensing problem can be seen as a binary hypothesis problem, which is given by:

$$y(t) = \begin{cases} u(t), & H_0 \\ hs(t) + u(t), & H_1 \end{cases} \text{ for } t = 1, 2, \dots, M$$
(1)

where y(t) is the sampled received signal, s(t) is the PU's signal with mean 0 and variance σ_s^2 , *h* is the channel gain between PU and CR, u(t) is the Gaussian noise with mean 0 and variance σ_u^2 , and $M = Tf_s$ is the number of samples. The statistic of energy sensing is obtained as follows:

$$T(y) = \frac{1}{M} \sum_{t=1}^{M} |y(t)|^2$$
⁽²⁾

If $M \ge 100$, according to the Centre Limit Theorem (CRT), T(y) approximates to obey the Gaussian distribution, whose mean and variance under H_0 are respectively given by:

$$\begin{cases} E(T(y)|H_0) = \sigma_u^2 \\ Var(T(y)|H_0) = \frac{1}{M}\sigma_u^4 \end{cases}$$
(3)

By comparing T(y) with the threshold λ , the false alarm probability P_f is obtained by:

$$P_f = P_r(T(y) > \lambda | H_0) = Q\left(\left(\frac{\lambda}{\sigma_u^2} - 1\right)\sqrt{Tf_s}\right)$$
(4)

where function $Q(x) = \frac{1}{\sqrt{2\pi}} \int_x^\infty \exp\left(-\frac{x^2}{2}\right) dx$. According to Equations (1) and (2), the mean and variance of T(y) under H_1 are respectively given by

$$\begin{cases} E(T(y)|H_1) = (1+\gamma)\sigma_u^2 \\ Var(T(y)|H_1) = \frac{1}{M}(1+2\gamma)\sigma_u^4 \end{cases}$$
(5)

where $\gamma = h^2 \sigma_s^2 / \sigma_u^2$ is the received signal noise rate (SNR) at CRU. Then the detection probability P_d is given by:

$$P_d = P_r(T(y) > \lambda | H_1) = Q\left(\left(\frac{\lambda}{\sigma_u^2} - \gamma - 1\right)\sqrt{\frac{Tf_s}{2\gamma + 1}}\right)$$
(6)

Hence, the miss detection probability is given by $P_m = 1 - P_d$. On the other hand, by Equation (6), the threshold λ can also be related to the detection probability as follows:

$$\lambda = \left(\sqrt{\frac{2\gamma + 1}{Tf_s}}Q^{-1}(P_d) + \gamma + 1\right)\sigma_u^2 \tag{7}$$

By substituting Equation (7) into Equation (4), the false alarm probability is related to the detection probability as follows:

$$P_f = Q\left(\sqrt{2\gamma + 1}Q^{-1}(P_d) + \gamma\sqrt{Tf_s}\right) \tag{8}$$

while the detection probability is related to the false alarm probability as follows:

$$P_d = Q\left(\frac{Q^{-1}(P_f) - \gamma\sqrt{Tf_s}}{\sqrt{2\gamma + 1}}\right)$$
(9)

2.2. Cooperative Spectrum Sensing

Since if CRU is hidden by shadow or severe multipath fading, the sensing performance of single CRU is not accurate because of the received feeble power from PU, cooperative spectrum sensing is commonly used by CRU to solve hidden terminal problem [16].

As shown in Figure 2, we consider a CR network where there are *N* CRUs that act as the sensor nodes to detect the presence of PU cooperatively and *L* channels that can be used by CRU if PU is idle. In this figure, CRU1 is a hidden terminal, and CRU2–CRU*N* are collaborative terminals. These CRUs send their local observed information to a fusion center that functions as a base station, and then the fusion center combines all the received information to obtain a final decision on the presence of PU.

With the cooperative help of CRU2–CRU*N*, the sensing performance of CRU1 can be improved greatly. Since PU may appear in the channel at any time, CRU needs to detect PU periodically in order to find its presence in time [17].

The periodic cooperative spectrum sensing model is shown in Figure 3. If an idle channel is detected currently, CRU can transmit and sense in this channel periodically. During each sensing period, after T_d data transmission time, T_m sensing time is needed to detect the presence of PU in order to avoid causing interference to PU. If the absence of PU is detected, CRU will repeat the process described above within the sensing period T_p , however, if the presence of PU is detected during T_m , CRU should vacate this channel at once, and search for a new idle channel from the left *L*-1 channels during the searching time T_f . If another idle channel is found, CRU can switch to the channel and continue periodic transmission and sensing. Since CRUs detect PU by performing cooperative spectrum sensing, the cooperative overhead time T_r is used for exchanging the signaling information. The transmission time T_d is given by:

$$T_d = T_p - T_m = T_p - T_s - T_r (10)$$

Hence, a large T_r may decrease T_d , which induces the debasement on the throughput of CRU.

Figure 2. Cognitive radio networks.

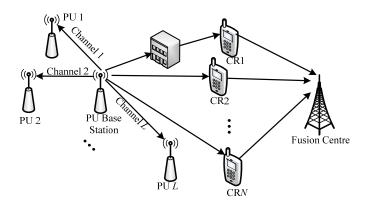
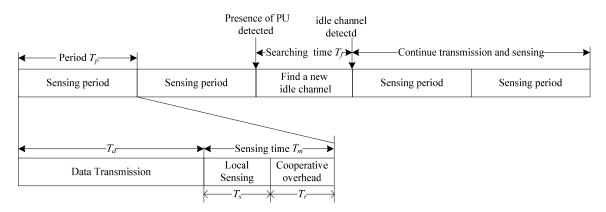


Figure 3. Periodic cooperative sensing model.



2.3. Primary User Occupation Model

Supposing that each channel is independent, the busy/idle state of the channel can be modeled as the Markov random process with ON/OFF type [18]. Therefore to the channel *j* for $j \in [1, L]$ the persistent time of ON/OFF state obeys the exponential distribution with mean u_j/v_j , which is given by:

$$\begin{cases} f_{B_j}(t) = u_j e^{-u_j t}, & ON \\ f_{I_j}(t) = v_j e^{-v_j t}, & OFF \end{cases}$$
(11)

where u_j and v_j are the transition rates from busy to idle and idle to busy, respectively. The busy and idle probabilities of each channel P_{on}^j and P_{off}^j for j = 1, 2, ..., L are respectively given as follows:

$$\begin{cases}
P_{on}^{j} = v_{j}/(u_{j} + v_{j}) \\
P_{off}^{j} = u_{j}/(u_{j} + v_{j})
\end{cases}$$
(12)

3. Optimal Cooperative Spectrum Sensing

3.1. Optimal Sensing Period

With the increase of sensing period T_p , both the interference to PU and the loss of spectrum access may increase, while with the decrease of T_p , the sensing time may increase because of frequent detection, and therefore it is important to choose an appropriate T_p for CRU to achieve the maximal benefit. The sensing period of each channel is related with the activity of PU in this channel, and therefore the effect on T_p caused by PU should be firstly analyzed.

Suppose that T_B^j and T_I^j denote the average persistent busy time and idle time of channel *j* during T_p respectively, when the channel is ON at the initial time and OFF after *t*. If CRU detects the absence of PU falsely, it may use this channel and cause interference to PU during T_B^j , while if CRU detects the presence of PU falsely, CRU may lose the opportunity to access the idle channel during T_I^j . T_B^j and T_I^j are respectively given by:

$$\begin{cases} T_B^{\,j} = P_{on}^{\,j} \int_0^{T_p} tf_{B_j}(t) \, dt = \frac{v_j}{u_j + v_j} \left(\frac{1}{u_j} (1 - e^{-u_j T_p}) - T_p e^{-u_j T_p} \right) \\ T_I^{\,j} = P_{off}^{\,j} \int_0^{T_p} tf_{I_j}(t) \, dt = \frac{u_j}{u_j + v_j} \left(\frac{1}{v_j} (1 - e^{-v_j T_p}) - T_p e^{-v_j T_p} \right) \end{cases}$$
(13)

Since the optimization of sensing period is the first step to optimize cooperative spectrum sensing, false alarm probability Q_f and detection probability Q_d cannot be obtained accurately. Hence, according to the characters of CR in IEEE 802.22, the constraints of Q_f and Q_d need to be set in order to guarantee spectrum utilization and avoid interfering PU.

CRU should have a lower false alarm probability in order to improve its spectrum utilization, and therefore P_f must be below a certain value, which may keep CRU owning sufficient spectrum resources for transmitting data. While CRU should have a high detection probability in order to avoid causing great interference to PU, and thus P_d must be above a certain value, which may make CRU give a more accurate detection on the presence of PU. Commonly, the constraints can be given by:

$$\begin{cases} P_f \le \bar{P}_f \le 0.5 \\ P_d \ge \bar{P}_d \ge 0.5 \end{cases}$$
(14)

where \overline{P}_f and \overline{P}_d are the upper limit of false alarm probability and the lower limit of detection probability respectively. In the optimization of sensing period, we use the constraints \overline{P}_f and \overline{P}_d instead of the actual probabilities P_f and P_d .

Figure 4 shows the interference to PU and the loss of spectrum access during one period. If PU is factually present at the initial time and the busyness of the channel was detected accurately during the previous period, CRU will avoid using this channel during this period and therefore have $T_p - T_B^j$ loss of spectrum access in probability \bar{P}_d . While if the idleness of the channel is detected falsely during the previous period, CRU will occupy this channel and cause T_B^j interference to PU in probability $1 - \bar{P}_d$. Similarly, if PU is factually absent at the initial time, there will be T_I^j loss of spectrum access in probability \bar{P}_f and $T_p - T_I^j$ interference to PU in probability $1 - \bar{P}_f$. Hence, the average loss time of spectrum access and the average interference time are respectively given as follows:

$$\begin{cases} T_{loss} = \frac{1}{L} \sum_{j=1}^{L} (\bar{P}_d (T_p - T_B^j) + \bar{P}_f T_I^j) \\ T_{inf} = \frac{1}{L} \sum_{j=1}^{L} ((1 - \bar{P}_d) T_B^j + (1 - \bar{P}_f) (T_p - T_I^j)) \end{cases}$$
(15)

CRU must sense PU during each period, and therefore when CRU is sensing a channel, it has to stop transmitting in this channel, and cause the loss of spectrum access that is called sensing overhead and denoted by TS_{loss} . Supposing that $T_{m,max}$ is the maximum of sensing time during each period, TS_{loss} is given by:

$$TS_{loss} = \frac{1}{L} \sum_{j=1}^{L} T_{m,max} \left((1 - \bar{P}_d) P_{on}^j + (1 - \bar{P}_f) P_{off}^j \right)$$
(16)

In order to improve spectrum utilization and decrease interference to PU, loss time, interference time and sensing overhead are considered synthetically, and the minimal sensing loss can be achieved through optimizing the sensing period, whose optimization problem is defined as follows:

$$T_p^* = \underset{T_p}{\operatorname{argmin}} \left(Q_{loss} = \frac{\eta_1 (T_{loss} + TS_{loss}) + \eta_2 T_{inf}}{T_p} \right)$$

s.t. $T_p \ge T_{m,max}$ (17)

where Q_{loss} denotes the total sensing loss probability, and η_1 and η_2 are the weight factors configured by the CR network. Since $\eta_1(T_{loss} + TS_{loss})$ and $\eta_2 T_{inf}$ denote the loss of spectrum access and the interference to PU respectively, the selection of η_1 and η_2 should satisfy the needs of CRU. Large η_1 can improve the spectrum utilization of CR, while large η_2 can decrease the interference to PU.

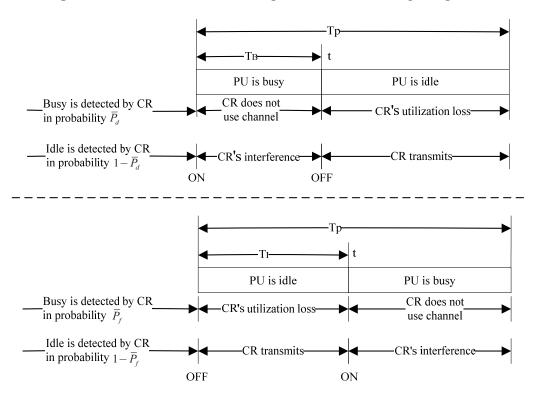


Figure 4. Interference and loss of spectrum access during one period.

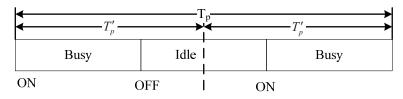
To describe the effect on the sensing performance of selecting T_p , two measurements that the probability of spectrum utilization ζ_{use} and the probability of interference ζ_{inf} are defined as follows:

$$\begin{cases} \zeta_{use} = \frac{T_p - T_{loss} - TS_{loss}}{T_p \left((1 - \bar{P}_d) \bar{P}_{on} + (1 - \bar{P}_f) \bar{P}_{off} \right)} \\ \zeta_{inf} = \frac{T_{inf}}{T_p \left((1 - \bar{P}_d) \bar{P}_{on} + (1 - \bar{P}_f) \bar{P}_{off} \right)} \end{cases}$$
(18)
and $\bar{P}_{off} = \frac{1}{L} \sum_{i=1}^{L} P_{off}^{j}.$

where $\overline{P}_{on} = \frac{1}{L} \sum_{j=1}^{L} P_{on}^{j}$ and $\overline{P}_{off} = \frac{1}{L} \sum_{j=1}^{L} P_{off}^{j}$

In the description above, we suppose that only one ON/OFF or OFF/ON state transition happens during one period, however, if larger sensing period T_p is chosen, there may be multiple state transitions during one period. In order to solve the problem, we need to divide T_p into multiple sub-periods. For example, as shown in Figure 5, PU undergoes both ON/OFF and OFF/ON state transitions during T_p , and after dividing T_p into two sub-periods T'_p , PU undergoes only one ON/OFF or OFF/ON state transition during T'_p . Hence, we can use the optimization of sensing period mentioned above to obtain the optimal T'_p . Choosing an appropriate sensing period is very important, if sensing period is too large or too small, spectrum sensing will not find the appearance of PU in time, and therefore CRU may cause great interference to PU.

Figure 5. Sensing period including two state transitions.



3.2. Optimal Sensing Time

As shown in Figure 3, the sensing time T_m includes local sensing time T_s and cooperative overhead T_r . Each CRU senses PU for obtaining its local detection result by energy sensing independently during the local sensing time, and then these cooperative CRUs send their sensing information to the fusion centre one by one instead of synchronous transmission in order to avoid causing larger channel consumption and transmission collision to the CR network. Since the cooperative overhead time T_r is proportional to the number of the CRUs participating in cooperative spectrum sensing denoted by n for $1 \le n \le N$, we have $T_r = n\zeta$ where ζ denotes the time used for transmitting sensing information by each CRU. After the fusion centre receives the sensing information from all the collaborative CRUs, it may combine these information by the weight vector $\boldsymbol{\omega} = [\omega_1, \omega_2, ..., \omega_n]$ where $\|\boldsymbol{\omega}\| = 1$. Hence, the fusion statistic is given by:

$$Z = \sum_{i=1}^{n} \omega_i g_i T(y_i) \tag{19}$$

where g_i for i = 1, 2, ..., n is the channel gain from CRU*i* to the fusion centre. According to Equations (3), (5) and (19), the means and variances of *Z* under H_0 and H_1 are respectively given by:

$$\begin{cases} E\{Z|H_0\} = \sum_{i=1}^n \omega_i g_i E\{T(y_i)|H_0\} = \sum_{i=1}^n \omega_i g_i \sigma_u^2 \\ E\{Z|H_1\} = \sum_{i=1}^n \omega_i g_i E\{T(y_i)|H_1\} = \sum_{i=1}^n \omega_i g_i (1+\gamma_i) \sigma_u^2 \\ Var\{Z|H_0\} = \sum_{i=1}^n \omega_i^2 g_i^2 Var\{T(y_i)|H_0\} = \frac{1}{M} \sum_{i=1}^n \omega_i^2 g_i^2 \sigma_u^4 \\ Var\{Z|H_1\} = \sum_{i=1}^n \omega_i^2 g_i^2 Var\{T(y_i)|H_1\} = \frac{1}{M} \sum_{i=1}^n \omega_i^2 g_i^2 (1+2\gamma_i) \sigma_u^4 \end{cases}$$
(20)

where γ_i is the received SNR of CRU*i*. Like Equations (6) and (8), the cooperative false alarm probability Q_f and detection probability Q_d are obtained as follows:

$$\begin{cases} Q_f = Q \left(\frac{\lambda - \sum_{i=1}^n \omega_i g_i \sigma_u^2}{\sqrt{\frac{1}{T_s f_s} \sum_{i=1}^n \omega_i^2 g_i^2 \sigma_u^4}} \right) \\ Q_d = Q \left(\frac{\lambda - \sum_{i=1}^n \omega_i g_i (1 + \gamma_i) \sigma_u^2}{\sqrt{\frac{1}{T_s f_s} \sum_{i=1}^n \omega_i^2 g_i^2 (1 + 2\gamma_i) \sigma_u^4}} \right) \end{cases}$$
(21)

According to Equations (7) and (21), for a target detection probability \bar{P}_d , the cooperative false alarm probability is related to the target detection probability as follows

$$Q_{f} = Q \left(\frac{Q^{-1}(\bar{P}_{d}) \sqrt{\frac{1}{T_{s} f_{s}} \sum_{i=1}^{n} \omega_{i}^{2} g_{i}^{2} (1 + 2\gamma_{i})} + \sum_{i=1}^{n} \omega_{i} g_{i} \gamma_{i}}{\sqrt{\frac{1}{T_{s} f_{s}} \sum_{i=1}^{n} \omega_{i}^{2} g_{i}^{2}}} \right)$$
(22)

By supposing that $\bar{\gamma}$ is the average received SNR of all the CRUs, we can obtain that

$$Q_f \approx Q \left(Q^{-1}(\bar{P}_d) \sqrt{1+2\bar{\gamma}} + \frac{\sum_{i=1}^n \omega_i g_i \gamma_i}{\sqrt{\frac{1}{T_s f_s} \sum_{i=1}^n \omega_i^2 g_i^2}} \right)$$
(23)

where the optimal weight vector $\boldsymbol{\omega}$ is obtained by minimizing Q_f . Since Q(x) is a monotone decreasing function, according to Equation (23), the optimization of Q_f can be converted as follows:

$$\boldsymbol{\omega}^{*} = \operatorname*{argmax}_{\boldsymbol{\omega}} \left(f(\boldsymbol{\omega}) = T_{s} f_{s} \frac{\left(\sum_{i=1}^{n} \omega_{i} g_{i} \gamma_{i}\right)^{2}}{\sum_{i=1}^{n} \omega_{i}^{2} g_{i}^{2}} \right)$$

$$s.t. \quad \|\boldsymbol{\omega}\| = 1$$
(24)

To solve Equation (24), the linear transformation is operated as follows

$$\boldsymbol{\beta} = \boldsymbol{\Sigma}^{1/2} \boldsymbol{\omega} \tag{25}$$

where vector $\Sigma = diag[g_1^2, g_2^2, ..., g_n^2]$ where diag[x] denotes the diagonal matrix by using x as the diagonal elements. By substituting Equations (25) into Equation (24), according to the Rayleigh Ritz Inequality [19], we have:

$$f(\boldsymbol{\omega}) = T_s f_s \frac{\boldsymbol{\beta}^T \boldsymbol{\Sigma}^{-T/2} \boldsymbol{\Psi} \boldsymbol{\Psi}^T \boldsymbol{\Sigma}^{-1/2} \boldsymbol{\beta}}{\boldsymbol{\beta}^T \boldsymbol{\beta}}$$

$$\leq \lambda_{max} T_s f_s (\boldsymbol{\Sigma}^{-T/2} \boldsymbol{\Psi} \boldsymbol{\Psi}^T \boldsymbol{\Sigma}^{-1/2})$$

$$= T_s f_s \|\boldsymbol{\Sigma}^{-T/2} \boldsymbol{\Psi}\|^2$$
(26)

where $\Psi = [g_1 \gamma_1, g_2 \gamma_2, ..., g_n \gamma_n]$, λ_{max} is the maximal eigenvalue of the positive semi-definite matrix $\Sigma^{-T/2} \Psi \Psi^T \Sigma^{-1/2}$ [9], and the equality to maximize $f(\omega)$ is given by:

$$\boldsymbol{\beta} = \boldsymbol{\Sigma}^{-T/2} \, \boldsymbol{\Psi} \tag{27}$$

By substituting Equation (27) into Equation (25), we have:

$$\boldsymbol{\omega} = \boldsymbol{\Sigma}^{-1/2} \boldsymbol{\Sigma}^{-T/2} \boldsymbol{\Psi} = \boldsymbol{\Sigma}^{-1} \boldsymbol{\Psi}$$
(28)

With the restriction condition $\|\boldsymbol{\omega}\| = 1$, the optimal weight factors is obtained as follows:

$$\omega_{i}^{*} = \frac{\omega_{i}}{\|\boldsymbol{\omega}\|} = \frac{\gamma_{i}}{g_{i}} / \sqrt{\sum_{i=1}^{n} \frac{\gamma_{i}^{2}}{g_{i}^{2}}}, \quad i = 1, 2, \dots, n$$
(29)

by substituting Equation (29) into Equation (23), the minimal false alarm probability is given by:

$$Q_{f,min} = Q\left(Q^{-1}(\bar{P}_d)\sqrt{1+2\,\bar{\gamma}} + \sqrt{T_s f_s \sum_{i=1}^n \gamma_i^2}\right) \tag{30}$$

By comparing Equation (30) with Equation (8), it is seen evidently that with $n \ge 1$, $Q_{f,min} < P_f$ which decreases with the increase of n. Suppose that C_0 and C_1 are the throughput of CRU operating in the idle channel and the busy channel respectively. For example, if there is only point-to-point transmission in the CR network, by assuming that the signals of PU and CRU are independent of each other, we can obtain C_0 and C_1 as follows:

$$\begin{cases} C_0 = W \log_2 \left(1 + \frac{P_R}{\sigma_u^2} \right) \\ C_1 = W \log_2 \left(1 + \frac{P_R}{\sigma_s^2 + \sigma_u^2} \right) \end{cases}$$
(31)

where P_R is the transmission power of CRU. Obviously, we have $C_0 > C_1$. Note that if the signals are not independent, the above formula for C_0 and C_1 can be treated as the upper bound of the achievable rate when PU is active or not.

There are following two scenarios where CRU can operate in the frequency band of PU [19].

- (1) If PU is absent and CRU detects idleness of the channel exactly, the achievable throughput of CRU is $(1 Q_f)C_0T_d/T_p$;
- (2) If PU is present but it is not detected by CRU, the achievable throughput of CRU is $(1 Q_d)C_1T_d/T_p$.

Hence, the average throughput of CRU related to T_s and n is given as follows:

$$R(T_s, n) = \frac{T_p - T_s - T_r}{T_p} \left(P_{off} C_0 (1 - Q_f) + P_{on} C_1 (1 - Q_d) \right)$$
(32)

Since the transmission time of CRU is $T_p - T_s - T_r$ and the probability of interfering PU is $P_{on}(1 - Q_d)$, the average interfering time is given by:

$$T_{I} = P_{on}(1 - Q_{d})(T_{p} - T_{s} - T_{r})$$
(33)

Commonly, it is required that the average interfering time of CRU is less than a certain value, that is $T_I \leq \mu$. The goal of optimizing sensing time is to identify the optimal local sensing time T_s and number of cooperative CRUs *n* during each sensing period, so that the achievable throughput of the CR network is maximal while PU is protected sufficiently. Mathematically, the optimization problem is proposed as follows:

$$\max R(T_{s}, n)$$

$$s.t. \ Q_{d} \ge \bar{P}_{d}$$

$$Q_{f} \le \bar{P}_{f}$$

$$T_{I} \le \mu$$

$$T_{s} + n\xi \le T_{m,max}$$

$$1 \le n \le N$$

$$(34)$$

According to Equation (22), with the given T_s and n, Q_f may increase with the improvement of Q_d , and according to Equation (32), both the increase of Q_f and Q_d may lead to the decrease of the average throughput $R(T_s, n)$. Therefore in order to maximize $R(T_s, n)$, Q_d and Q_f should both fall to their lower bounds, that is $Q_d = \overline{P}_d$ and $Q_f = Q_{f,\min}$ (as shown in Equation (30)). The optimal solution to Equation (34) is also achieved when the equality $Q_d = \overline{P}_d$ is satisfied, and supposing that $\overline{P}_d \approx 1$, the optimization problem of Equation (34) is rewritten as follows:

$$[T_s^*, n^*] = \underset{T_s, n}{\operatorname{argmax}} \left(\Phi(T_s, n) = \frac{T_p - T_s - n\xi}{T_p} \left(1 - Q \left(\alpha + \sqrt{T_s f_s \sum_{i=1}^n \gamma_i^2} \right) \right) \right)$$

s.t. $\varphi \le T_s + n\xi \le T_{m,max}$
 $1 \le n \le N$ (35)

5263

where $\varphi = T_p - \mu/(P_{on}(1 - \overline{P}_d))$ and $\alpha = Q^{-1}(\overline{P}_d)\sqrt{1 + 2\overline{\gamma}}$. From Equation (35), we can see that the optimized objective is a function of T_s and n. If n is given, the sub-optimization of T_s is firstly considered as follows:

Proposition 1: If *n* is given, there is an optimal $T_s \in [0, T_p - n\xi]$ that maximizes $\Phi(T_s, n)$. **Proof:** see Appendix.

According to the first constraint of Equation (35), we have $\varphi - n\xi \leq T_s \leq T_{m,max} - n\xi$. By Proposition 1, if $\nabla \Phi(T_{m,max} - n\xi, n) > 0$, the optimal $T_s^* = T_{m,max} - n\xi$, else if $\nabla \Phi(\varphi - n\xi, n) < 0$, the optimal $T_s^* = \varphi - n\xi$, and otherwise T_s^* is the maximal point of $\Phi(T_s, n)$. With any given *n*, the iterative method to find an optimal T_s^* is defined by the Algorithm 1.

Algorithm 1. With any given *n*, find an optimal T_s^* that makes $\Phi(T_s, n)$ achieve maximum.

Given *n* and ε (error precision of T_s^*), initialize $\tau_{min} = \varphi - n\xi$ and $\tau_{max} = T_{m,max} - n\xi$. If $\operatorname{sign}(\nabla \Phi(\tau_{min}, n)) == \operatorname{sign}(\nabla \Phi(T_p, n))$, let $T_s^* = \tau_{min}$; else if $\operatorname{sign}(\nabla \Phi(\tau_{max}, n)) == \operatorname{sign}(\nabla \Phi(0, n))$, let $T_s^* = \tau_{max}$; else go to step 3. Let $\tau = (\tau_{min} + \tau_{max})/2$. If $\operatorname{sign}(\nabla \Phi(\tau, n)) == \operatorname{sign}(\nabla \Phi(\tau_{min}, n))$, let $\tau_{min} = \tau$, and otherwise let $\tau_{max} = \tau$. Repeat step 3~4 until $|\tau_{max} - \tau_{min}| \le \varepsilon$. Let $T_s^* = (\tau_{min} + \tau_{max})/2$.

The second sub-optimization problem is that with a given T_s , how to find an optimal *n* that maximizes $\Phi(T_s, n)$. Since *n* is an integer, it is not computationally expensive to search through *n* from 1 to *N*. The joint optimization algorithm of T_s and *n* is shown in Algorithm 2.

Algorithm 2. Joint optimization algorithm of T_s and n.

Array the *N* CRUs as 1,2,...,*N* in descending order of their SNRs. Initialize that $T_s^{(0)}$ equals to any value within $(0, T_{m,max}]$, $n^{(0)}=1$ and j=0. Given $T_s^{(j)}$, enumerate *n* from 1 to *N* and calculate corresponding $\Phi\left(T_s^{(j)}, n\right)$ with the first *n* CRUs. Find n^* that maximizes $\Phi\left(T_s^{(j)}, n\right)$ for n=1,2,...,N, and let $n^{(j+1)}=n^*$. Given $n^{(j+1)}$, calculate the optimal T_s^* by Algorithm 1 and let $T_s^{(j+1)} = T_s^*$. Let j = j+1. Repeat step 3~6 until $\left|T_s^{(j)} - T_s^{(j-1)}\right| < \varepsilon$ && $n^{(j)} == n^{(j-1)}$. Let $T_s^* = T_s^{(j)}$ and $n^* = n^{(j)}$.

The optimal sensing time T_m^* can be given as follows:

$$T_m^* = T_s^* + n^* \xi$$
 (36)

3.3. Optimal Searching Time

After several transmission periods, CRU may detect the appearance of the PU, and therefore CRU has to stop transmission and search for a new idle channel. Once CRU finds the idle channel, it will stop searching to continue transmission in the new channel. As shown in Figure 6, CRU firstly finds an

idle channel a through spectrum sensing, and then performs transmitting and sensing in channel a periodically. If CRU detects the appearance of PU during the sensing time in period l, in order to avoid interfering PU, CRU has to search for another idle channel. CRU will detect the spare channels one by one until a new idle channel b is found, and then continue transmitting and sensing in channel b periodically. Therefore the optimization of searching time is related with the sensing time and idle probability of single channel.

The current research on searching time such as [11] focuses on the selection of searching type, however, the research assumes that the sensing time of single channel is same, which is based on single-user detection. In [11], the author minimized the average searching time through optimizing the same sensing time of single channel, and this optimization problem is defined as follows:

$$\min_{T_u} \left(T_f = \frac{T_u}{\left(1 - P_f(T_u) \right) P_{off}} \right)$$
(37)

where T_u is the sensing time of single channel, and $P_f(T_u)$ is the false alarm probability of single channel with sensing time T_u .

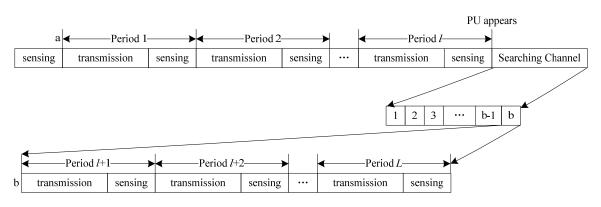


Figure 6. Processes of sensing spectrum and searching channel.

Since the idle state of each channel is distinct, the selection of sensing time for single channel should also be different, and it is necessary to use a weight factor to allocate the sensing time for each channel. In this paper, the average searching time can achieve minimum through optimizing the weighed sensing time of single channel including local sensing time and cooperative overhead. Here continuous searching type that the channels are detected by CRU in turn is adopted, that is, if the busyness of the current searching channel is detected, CRU will select the next channel to continue detecting. Through multiplying the local sensing time by a weight factor decided by the idle state of single channel, the searching time T_u^j of channel *j* is obtained as follows:

$$T_{u}^{J} = T_{s}^{\prime J} + T_{r}^{\prime} = w_{j}\bar{T}_{s}^{\prime} + n^{\prime}\xi, \qquad j = 1, 2, \dots, L$$
(38)

where $T_s^{\prime j}$ and w_j are the local sensing time and weight factor of channel *j* respectively, and $T_s^{\prime j}$, T_r^{\prime} and *n*'are the average sensing time, the cooperative overhead and the number of cooperative users in the searching process respectively. Since the total local sensing time of all the channels is $L\bar{T}_s^{\prime}$, we have $\sum_{j=1}^{L} w_j = L$. According to Equation (12), the busy probability of channel *j* detected by CRU is given by:

$$Q_{b}^{j} = \left(1 - P_{off}^{j}\right)Q_{d}^{j} + P_{off}^{j}Q_{f}^{j}$$
(39)

where Q_d^j and Q_f^j are the cooperative detection probability and false alarm probability of channel *j* respectively.

Since CRU can quickly find an idle channel with lower busy probability, the average searching time may degrade with the decrease of Q_b^j . According to Equations (30) and (39), the minimal $Q_{b,min}^j$ used for minimizing the average searching time T_f is given if both of Q_d^j and Q_f^j reach their lower bounds. We have known that $Q_d^j \ge \overline{P}_d$ and $Q_f^j \ge Q_{f,min}^j$, and it is obtained that:

$$Q_{b,min}^{j} = \left(1 - P_{off}^{j}\right)\bar{P}_{d} + P_{off}^{j}Q_{f,min}^{j}$$

$$\tag{40}$$

According to Equations (30), (38), (39) and (40), $Q_{b,min}^{j}$ are related with the parameters w_{j} , \bar{T}'_{s} and n', and therefore the searching time is obtained as follows:

$$T_{f}(\boldsymbol{w}, \bar{T}'_{s}, n') = T_{u}^{1} \left(1 - Q_{b,min}^{1}\right) + \left(T_{u}^{1} + T_{u}^{2}\right) Q_{b,min}^{1} \left(1 - Q_{b,min}^{2}\right) + \dots + \left(T_{u}^{1} + T_{u}^{2} + \dots + T_{u}^{L}\right) Q_{b,min}^{1} Q_{b,min}^{2} \dots Q_{b,min}^{L-1} \left(1 - Q_{b,min}^{L}\right) = \sum_{j=1}^{L} \left(\left(1 - Q_{b,min}^{j}\right) \prod_{m=0}^{j-1} \left(Q_{b,min}^{m}\right) \sum_{k=1}^{j} T_{u}^{k}\right) = \sum_{j=1}^{L} \left(\left(1 - Q_{b,min}^{j}(w_{j}, \bar{T}'_{s}, n')\right) \prod_{m=0}^{j-1} \left(Q_{b,min}^{m}(w_{m}, \bar{T}'_{s}, n')\right) \sum_{k=1}^{j} (w_{k} \bar{T}'_{s} + n' \xi)\right)$$

$$(41)$$

where $T_f(\mathbf{w}, \overline{T}'_s, n')$ and $Q^j_{b,min}(w_j, \overline{T}'_s, n')$ denote the functions about the parameters $\mathbf{w}, w_j, \overline{T}'_s$ and n', and the weight vector $\mathbf{w} = [w_{1,w_{2,}}, \dots, w_L]$. The optimization problem of the average searching time T_f is given as follows:

$$[\mathbf{w}^{*}, \overline{T}_{S}^{\prime *}, n^{\prime *}] = \underset{\mathbf{w}, \overline{T}_{S}^{\prime}, n^{\prime}}{\operatorname{argmin}} T_{f} (\mathbf{w}, \overline{T}_{S}^{\prime}, n^{\prime})$$

$$s.t. \quad \overline{T}_{S}^{\prime} + n^{\prime} \xi \leq T_{m, max}$$

$$\sum_{j=1}^{L} w_{j} = L$$

$$1 \leq n^{\prime} \leq N$$

$$(42)$$

The weight vector \boldsymbol{w} is related with the idle probability P_{off}^{i} for j = 1, 2, ..., L and \boldsymbol{w} is commonly selected as follows:

$$w_j = L \frac{P_{off}^j}{\sum_{j=1}^L P_{off}^j}, \quad j = 1, 2, \dots, L$$
(43)

which implies that the channel with large idle probability should be prior detected. However, this scheme makes CRU detect all the channels regardless of the inapplicable channel with lower idle probability, and therefore we seek to make the weight factors of these inapplicable channels zero in order to avoid detecting them for saving time. To solve the problem, the selection of w based on water-filling principle is proposed in Algorithm 3.

In the Algorithm 3, the channel with idle probability lower than water-filling threshold ϑ , which is frequently use by PU, will not be detected by CRU in order to save searching time. By the algorithm, the channel with higher idle probability may have a larger weight factor, while the channel with lower idle probability may have a smaller weight factor, and therefore the searching time can be allocated to each channel reasonably. Once **w** is obtained, the optimal \overline{T}'_s and n' can be similarly determined by Algorithm 1 and Algorithm 2.

(1) Array the *L* channels as an aggregation $A = \{1, 2, ..., L\}$ in descending order of their idle probabilities P_{off}^{j} for j = 1, 2, ..., L.

Algorithm 3. Selection of w based on water-filling principle.

- (2) Initialize water-filling threshold $\vartheta = 0$ and the number of the elements in A size(A) = L.
- (3) Calculate water-filling capacity $C = L + \sum_{j=1}^{L} (P_{off}^{j})^{-1}$.
- (4) Update water-filling threshold as $\vartheta = C/size(A)$.
- (5) If $\exists \vartheta (P_{off}^j)^{-1} \leq 0$ for $j \in A$, let $C = C (P_{off}^j)^{-1}$ and $A = A \{j\}$; go to step 6.
- (6) Repeat step 4~5 until $P_{off}^j \ge 1/\vartheta$, $\forall j \in A$.
- (7) Calculate the final water-filling threshold $\vartheta = \left(L + \sum_{j \in A} \left(P_{off}^{j}\right)^{-1}\right)/size(A)$, and the weight factors $w_j = \vartheta \left(P_{off}^{j}\right)^{-1}$ for $j \in A$ and $w_j = 0$ for $j \notin A$. Algorithm 3 ends.

4. Simulation

Suppose that the sampling frequency $f_s = 1$ kHz, the upper limit of false alarm probability $\bar{P}_f = 0.4$, the lower limit of detection probability $\bar{P}_d = 0.9$, the number of CRUs N = 10, the number of available channels L = 10, the average received SNR $\bar{\gamma} = -10 \sim 0$ dB, the transition rates $u, v = 0 \sim 0.1$, the maximal sensing time $T_{m,max} = 1$ s, the maximal interfering time $\mu = 0.4$ s, the time of transmitting sensing information $\xi = 0.05$ s, and the tolerant accuracy $\varepsilon = 10^{-5}$.

Figure 7 shows the total sensing loss probability Q_{loss} vs. sensing period T_p with $\eta_1 = \eta_2 = 1$. There is an optimal $T_p^* = 4.3$ s that minimizes Q_{loss} . When $T_{m,max} \leq T_p \leq T_p^*$, the higher sensing frequency leads to the increase of sensing time that may reduce the opportunity of spectrum access, and therefore Q_{loss} increases. When $T_p > T_p^*$, although the sensing frequency decreases, CRU can't detect the absence or presence of PU in time during larger T_p , and therefore the increase of the loss of spectrum access and the interference to PU also leads to the increase of Q_{loss} .

Figure 7. Total sensing loss probability vs. sensing period.

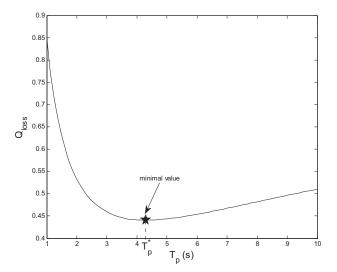


Figure 8 shows the probability of spectrum utilization ζ_{use} and the probability of interference to PU ζ_{inf} vs. cooperative false alarm probability Q_f with different η_1 and η_2 . The performance of the optimal

 T_p is compared with that of the other T_p in these sub-figures. Figure 8(a,b) reflect spectrum utilization and interference with $\eta_1 = 1$ and $\eta_2 = 0.1$, respectively. The optimal $T_p^* = 6.5$ s is obtained by solving the optimization problem (17). We can see that the spectrum utilization of the optimal $T_p^* = 6.5$ s outperforms those of $T_p = 4$ s, 8 s and 10 s, while the interference of $T_p^* = 6.5$ s is a little larger than that of $T_p = 4$ s. That is because if $\eta_1 \gg \eta_2$, the loss of spectrum access is reduced greatly. The spectrum utilization and interference with $\eta_1 = 0.1$ and $\eta_2 = 1$ are shown in Figure 8(c,d), respectively, and the interference of the optimal $T_p^* = 3.2$ s is much lower than that of $T_p = 4$ s. That is because if $\eta_1 \ll \eta_2$, the interference to PU is decreased greatly.

Figure 8. (a) Probability of spectrum utilization *vs.* cooperative false alarm probability $(\eta_1 = 1 \text{ and } \eta_2 = 0.1)$. (b) Probability of interference *vs.* cooperative false alarm probability $(\eta_1 = 1 \text{ and } \eta_2 = 0.1)$. (c) Probability of spectrum utilization *vs.* cooperative false alarm probability $(\eta_1 = 0.1 \text{ and } \eta_2 = 1)$. (d) Probability of interference *vs.* cooperative false alarm probability $(\eta_1 = 0.1 \text{ and } \eta_2 = 1)$.

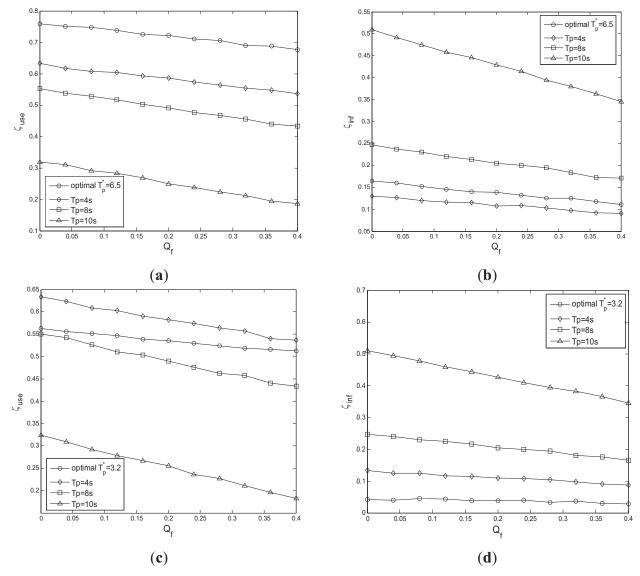


Figure 9 reflects the average throughput *R vs.* the sensing time T_s with n = 1, 5, 10. The convex curves in this figure prove the correctness of the theory proposed in Section 3.2, where exist the maximal values. With the initial increase of T_s , the average throughput improves because of the decrease of the false alarm probability, however, if T_s is larger, the average throughput decreases instead because of the decrease of transmission time. We can also see that the maximal throughput of n = 10 is lower than that of n = 5 because of the increase of cooperative overhead.

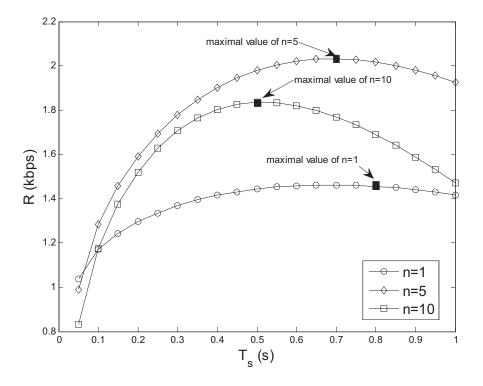


Figure 9. Average throughput *vs.* sensing time.

Figure 10 shows the average throughput *R vs.* the average received SNR $\bar{\gamma}$ in the three schemes: the proposed joint optimization scheme, the cooperative spectrum sensing with all CRUs, and the singleuser detection. We can see that *R* improves with the increase of $\bar{\gamma}$, and the proposed optimization scheme outperforms the other two schemes. We also see that if $\bar{\gamma}$ is lower, the performances of the proposed scheme and the cooperative spectrum sensing with all CRUs are more approximate. That is because cooperative spectrum sensing needs more collaborative users to decrease the false alarm probability, and therefore the optimal number of CRUs approaches to *N*. However, if $\bar{\gamma}$ is larger, the performance of the single-user detection improves much, because the larger number of the collaborative CRUs may increase the cooperative overhead instead of the slight improvement on the detection performance. Hence, the proposed joint optimization scheme is predominant through finding an appropriate number of CRUs.

Figure 11 indicates the average searching time $T_f vs$. the average idle probability of the channels P_{off} in the three schemes: the searching with the fixed sensing time as Equation (37), the searching with the proportional sensing time as Equation (43) and the proposed scheme based on water-filling principle. In this figure, we can see that the searching time of the proposed scheme decreases observably compared with the other two schemes, because the proposed scheme need not detect the channels with lower P_{off} in order to save time.

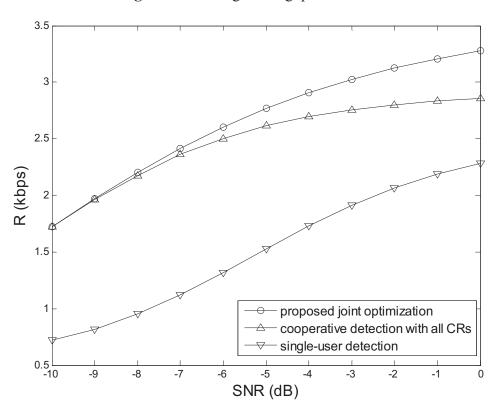


Figure 10. Average throughput vs. SNR.

Figure 11. Average searching time vs. average idle probability.

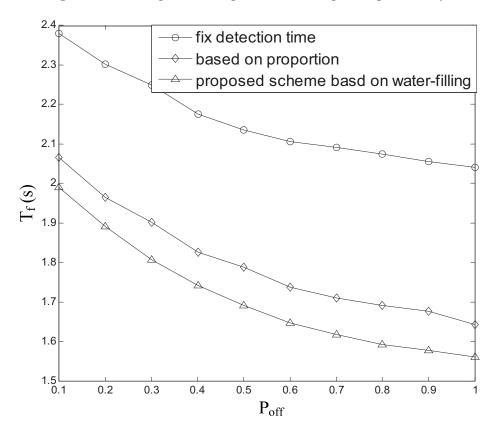


Figure 12 compares the minimal single-channel searching time T_u of the three schemes vs. the number of cooperative CRUs, and the searching performance of the proposed scheme is always

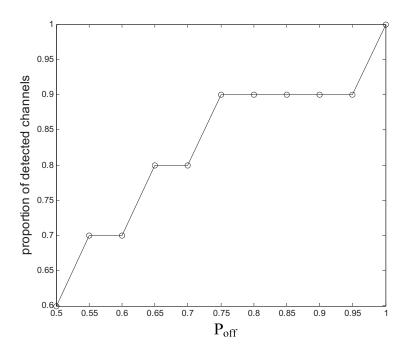
predominant. With the increase of n, T_u firstly decreases and then increases, because if n is larger, although the sensing performance improves, the increased cooperative overhead may prolong the searching time.

0.25 fix detection time based on proportion proposed scheme basd on water-filling single-channel search time T_u (s) 0∟ 1 2 3 4 5 6 8 9 10 7 number of coopertive CRs n

Figure 12. Minimal single-channel searching time vs. the number of cooperative CRUs.

Figure 13 shows the proportion of the detected channels to all the *L* channels in the proposed scheme *vs*. the average channel idle probability P_{off} . With the decrease of P_{off} , the proportion also declines, and if P_{off} =0.5, only 60% of channels need to be detected. That is because the number of the channels with lower P_{off} increases with the decrease of P_{off} , and the channels with lower P_{off} should be excluded from the detected channels in order to save the searching time.

Figure 13. Proportion of detected channels vs. average channel idle probability.



5. Conclusions

In cognitive radio networks, the interests of PU and CRU are contradictory. In this paper, we consider a cooperative spectrum sensing model where CRU senses the spectrum based on weight fusion periodically in order to avoid interfering PU. The sensing period is firstly optimized for improving the spectrum access and reducing the interference, then the joint optimization algorithm of the sensing time and the number of cooperative CRUs is proposed for making CRU achieve the maximal throughput during each period, and finally the water-filling principle is applied for decreasing the sensing time of idle channels. The simulation results show that the significant improvement on the sensing performance and the throughput of CRU has been achieved by the proposed optimization scheme.

Acknowledgments

This work was supported by the National Natural Science Foundations of China (Grant No. 61201143 and 61102069), the Fundamental Research Fund for the Central Universities (Grant No. HIT. NSRIF. 2010091), the National Science Foundation for Post-doctoral Scientists of China (Grant No. 2012M510956), and the Post-doctoral Fund of Heilongjiang Province (Grant No. LBHZ11128). This work was also supported by the Communication Research Center of Harbin Institute of Technology and the College of Astronautics of Nanjing University of Aeronautics and Astronautics.

References

- 1. Krenik, W.; Batra, A. Cognitive Radio Techniques for Wide Area Networks. In Proceedings of 42nd Design Automation Conference (DAC 2005), San Diego, CA, USA, 13–17 June 2005; pp. 409–412.
- 2. Mitola, J.; Maguire, G.Q. Cognitive radio: Making software radios more personal. *IEEE Pers. Commun.* **1999**, *4*, 13–18.
- 3. Haykin, S. Cognitive radio: Brain-empowered wireless communications. *IEEE J. Sel. Areas Commun.* 2005, *2*, 201–220.
- Shen, J.Y.; Liu, S.Y. Soft Versus Hard Cooperative Energy Detection under Low SNR. In Proceedings of the 2008 Third International Conference on Communications and Networking in China, Hangzhou, China, 25–27 August 2008; pp. 128–131.
- 5. Digham, F.F.; Alouini, M.S. On the energy detection of unknown signals over fading channels. *IEEE Trans. Commun.* **2007**, *1*, 21–24.
- Liu, Y.X.; Zeng, C.Y. Energy Detection Threshold Optimization for Cooperative Spectrum Sensing. In Proceedings of 2nd IEEE International Conference on Advanced Computer Control, Shenyang, China, 27–29 March 2010; pp. 566–570.
- 7. Ma, J.; Zhao, G.; Li, Y. Soft combination and detection for cooperative spectrum sensing in cognitive radio networks. *IEEE Trans. Wirel. Commun.* **2008**, *11*, 4502–4507.
- Mishra, S.M.; Sahai, A.; Brodersen, R.W. Cooperative Sensing Among Cognitive Radios. In Proceedings of the 2006 IEEE International Conference on Communications, Istanbul, Turkey, 11–15 June 2006; pp. 1658–1663.
- 9. Zhi, Q.; Cui, S.G.; Sayed, A.H. Optimal linear cooperation for spectrum sensing in cognitive radio networks. *IEEE J. Sel. Top. Signal Process.* **2008**, *1*, 28–40.

- Wang, P.; Xiao, L.M. Optimization of Detection Time for Channel Efficiency in Cognitive Radio Systems. In Proceedings of the 8th IEEE Wireless Communications and Networking Conference, Kowloon, Hong Kong, China, 11–15 March 2007; pp. 111–115.
- Ghasemi, A.; Sousa, E.S. Optimization of Spectrum Sensing for Opportunistic Spectrum Access in Cognitive Radio Networks. In Proceedings of the 4th Annual IEEE Consumer Communications and Networking Conference, Las Vegas, NV, USA, 11–13 January 2007; pp. 1022–1026.
- 12. Kim, H.; Shin, K.G. Efficient discovery of spectrum opportunities with MAC-layer sensing in cognitive radio networks. *IEEE Trans. Mob. Comput.* **2008**, *5*, 533–545.
- 13. Liang, Y.C.; Zeng, Y.H. Sensing-throughput tradeoff for cognitive radio networks. *IEEE Trans. Wirel. Commun.* **2008**, *4*, 1326–1336.
- 14. Peh, E.C.Y.; Liang, Y.C.; Guan Y.L. Optimization of cooperative sensing in cognitive radio networks: a sensing-throughput tradeoff view. *IEEE Trans. Veh. Technol.* **2009**, *9*, 5294–5299.
- 15. Guo, C.; Peng, T.; Wang, W.B. Optimization of cooperative spectrum sensing mechanisms in cognitive radio networks. *J. Electron. Inform. Technol.* **2009**, *7*, 1525–1530.
- Bin, L.; Rondeau, T.W.; Bostian, C.W. Cognitive radio realities. *Wirel. Commun. Mob. Comput.* 2007, 9, 1037–1048.
- 17. Liu, X.; Tan, X.Z. Optimization algorithm of periodical cooperative spectrum sensing in cognitive radio. *Int. J. Commun. Syst.* **2012**, *5*, 1–16.
- 18. Weng, N.; Li I.H.; Vespa, L. Information quality model and optimization for 802.15.4-based wireless sensor networks. *J. Netw. Comput. Appl.* **2011**, *6*, 1773–1783.
- 19. Stewart, G.W.; A generalization of Saad's theorem on Rayleigh-Ritz approximations. *Linear Algebra Appl.* **2011**, *327*, 115–119.

Appendix: Proof of Proposition 1

It can be verified from Equation (35) that the derivative $\nabla \Phi(T_s, n)$ is given by:

$$\nabla \Phi(T_s, n) = \frac{\partial \Phi(T_s, n)}{\partial T_s}$$

= $\frac{\beta(T_p - n\xi - T_s)}{2\sqrt{2\pi}T_p T_s} \exp\left(-\left(\alpha + \sqrt{T_s\beta}\right)^2/2\right) - \frac{1}{T_p}\left(1 - Q\left(\alpha + \sqrt{T_s\beta}\right)\right)$ (44)

where $\beta = f_s \sum_{i=1}^n \gamma_i^2$. Obviously, we have:

$$\begin{cases} \lim_{T_s \to T_p - n\xi} \nabla \Phi(T_s, n) < -\frac{1}{T_p} \left(1 - Q(\alpha) \right) < 0\\ \lim_{T_s \to 0} \nabla \Phi(T_s, n) = +\infty \end{cases}$$
(45)

Equation (45) means that $\Phi(T_s, n)$ is a increasing function if T_s approaches to zero and a decreasing function if T_s approaches to $T_p - n\xi$. Hence, there is a maximal point of T_s within the interval $[0, T_p - n\xi]$.

© 2013 by the authors; licensee MDPI, Basel, Switzerland. This article is an open access article distributed under the terms and conditions of the Creative Commons Attribution license (http://creativecommons.org/licenses/by/3.0/).